

System Interface Requirements IRIS Precursor

Document information	
Project Title	BAFO III Iris Precursor
Project Number	15.02.05
Project Manager	Airbus
Deliverable Name	System Interface Requirements IRIS Precursor
Deliverable ID	D04
Edition	00.01.02
Template Version	03.00.00
Task contributors	
Airbus, Honeywell	

Please complete the advanced properties of the document

Abstract

Iris is the European Space Agency's (ESA) program to develop a comprehensive satellite ATM system for SESAR based on a global communication standard. As part of incrementally working towards the long-term Iris goals, the Iris Precursor service will provide air-ground communications for initial 4D flight path control by 2018.

This document describes an interface allowing the ATSU to transmit and receive ATN/OSI packets over a SATCOM INMARSAT system.

Authoring & Approval

Prepared By - Authors of the document.				
Name & Company	Position & Title	Date		
Airbus>		<25/07/2014>		

Reviewed By - Reviewers internal to the project.					
Name & Company	Position & Title	Date			
Frequentis AG>		<01/08/2014>			
Indra>		<01/08/2014>			
Thales Alenia Space Italia>		<01/08/2014>			
Telespazio S.p.A>		<01/08/2014>			
Honeywell Aerospace>		<01/08/2014>			

Reviewed By - Other SESAR projects, Airspace Users, staff association, military, Industrial Support, other organisations.				
Name & Company Position & Title Date				
INMARSAT>		<01/09/2014>		

Approved for submission to the SJU By - Representatives of the company involved in the project.				
Name & Company Position & Title Date				
Airbus>		<01/08/2014>		
Honeywell Aerospace>		<01/08/2014>		

Rejected By - Representatives of the company involved in the project.			
Name & Company Position & Title Date			
<name company=""></name>	<position title=""></position>	<dd mm="" yyyy=""></dd>	

Rational for rejection	
None.	

founding members

ं श

Avenue de Cortenbergh 100 | B -1000 Bruxelles

www.sesarju.eu

Document History

Edition	Date	Status	Author	Justification
00.00.01	14/02/2014	Draft		First draft for Airbus internal review
00.00.02	25/02/2014	Draft		Update after Airbus internal review
00.00.03	12/03/2014	Draft		 Final update after Airbus internal review Executive Summary completed Validation Method added for each requirement Verification Method added for each requirement Project number is "15.02.05" Validation method of requirement ATN_AGW-SID-0028 added in Open Points section
00.00.04	7/04/2014	Draft		 ATSU-SDU interface based on ARINC 429 Version 3 of the bit-oriented (Williamsburg) protocol (BOP), sections §1.6 and §3.1.1 updated accordingly, requirements ATN_AGW-SID-0002, ATN_AGW-SID-0007 and ATN_AGW-SID-0008 updated Use of Label 271 for connectivity status introduced in section §3.1.2, requirements ATN_AGW-SID-0029 and ATN_AGW-SID- 0030 added
00.00.05	26/05/2014	Draft		 Update after SESAR project internal review Figure 3 updated (§1.6) Table 2 updated (§3.1.1) ATN_AGW-SID-0005 updated (§3.1.1.3) ATN_AGW-SID-0009 completed (§3.1.6) ATN_AGW-SID-0027 updated (§3.1.2.2) ATN_AGW-SID-0028 completed (§3.1.2.3) ATN_AGW-SID-0032 added (§3.1.2.6) ATN_AGW-SID-0030 updated (§3.1.2.8) ATN_AGW-SID-0033 and ATN_AGW-SID-0034 added (§3.1.3.6) Assumption on multilink aspects updated (§4.1) Reference to SPR SC-214 / WG-78 added (§5.1)
00.00.06	7/07/2014	Draft		 Update after SESAR project technical workshop held CW27 in Toulouse ATN_AGW-SID-0004 updated (§3.1.1.2): remove reference to ICAO address and multicast/broadcast capability ATN_AGW-SID-0005 updated (§3.1.1.3) ATN_AGW-SID-0035 and ATN_AGW-SID-0036 added (§3.1.2.1) Figure 6 added (§3.1.2.1) Table 3 added (§3.1.2.8) "Open points" section removed (§4.1) Reference to SPR ED-228 and INTEROP ED-229 added (§5.1)

founding members

E

Avenue de Cortenbergh 100 | B -1000 Bruxelles

www.sesarju.eu

3 of 45

Edition 00.01.02

Project Number 15.02.05 D04 - System Interface Requirements IRIS Precursor

00.01.00 25/7/2014 Release validated requirements 00.01.00 25/7/2014 Release Release 00.01.00 25/7/2014 Release ATN_AGW-SID-0005 validated (§3.1.1.3) 00.01.01 25/7/2014 Release ATN_AGW-SID-0005 validated (§3.1.1.3) 00.01.02 25/7/2014 Release ATN_AGW-SID-0005 validated (§3.1.2.8) 00.01.01 25/7/2014 Release ATN_AGW-SID-0003 relefence to bit 29 and WB protocol removed (§3.1.2.8) 00.01.01 8/12/2014 Release ATN_AGW-SID-003 relefence to bit 29 and WB protocol removed (§3.1.2.8) 00.01.01 8/12/2014 Draft ATN_AGW-SID-003 relefence to bit 29 and WB protocol removed (§3.1.2.8) 00.01.02 26/1/2014 Draft Felease ATN_AGW-SID-003 idem (§3.1.2.8) 00.01.02 8/12/2014 Draft Felease ATN_AGW-SID-0005 validated (§3.1.2.1) 00.01.02 26/1/2015 Final Final Felease Validated vith INMARSAT comments and SJU feedback 00.01.02 26/1/2014 Draft Figures 5 & 6 updated (§3.1.2.1) Figures 5 & 6 updated (§3.1.2.6), reference to ARINC741p2 updated (§3.1.2.6), reference to ARINC741p2 updated (§3.1.2.6), reference to ARINC741p2 updated (§3.1.2.6), refe				Status changed to <validated> for all</validated>
00.01.00 25/7/2014 Release Released version 00.01.00 25/7/2014 Release ATN_AGW-SID-0007 validated (§3.1.1.2) 00.01.00 25/7/2014 Release ATN_AGW-SID-0007 validated (§3.1.1.3) 00.01.01 25/7/2014 Release ATN_AGW-SID-0003 validated (§3.1.1.8) 00.01.02 25/7/2014 Release ATN_AGW-SID-0003 reference to bit 29 and WB protocol removed (§3.1.2.8) 00.01.01 8/12/2014 Release ATN_AGW-SID-0030 reference to bit 29 and WB protocol removed (§3.1.3.2), ATN_AGW-SID-0030 reference to bit 29 and WB protocol removed (§3.1.3.2), ATN_AGW-SID-0030 reference to bit 29 and WB protocol removed (§3.1.3.2), ATN_AGW-SID-0030 reference to bit 29 and WB protocol removed (§3.1.3.2), ATN_AGW-SID-0030 reference to bit 29 and WB protocol removed (§3.1.3.2), ATN_AGW-SID-0030 reference to bit 29 and WB protocol removed (§3.1.3.2), ATN_AGW-SID-0030 reference to bit 29 and WB protocol removed (§3.1.3.2), ATN_AGW-SID-0003 reference to bit 29 and WB protocol removed (§3.1.3.2), ATN_AGW-SID-0003 reference to bit 29 and WB protocol removed (§3.1.4) 00.01.01 8/12/2014 Draft Immage: Vertication added on interface definition sharing with ESA Iris project (§1.1) 00.01.02 8/12/2014 Draft Immage: Vertication added (§3.1.2.8) 00.01.02 26/1/2015 Final Clarification added on interface definition sharing with E				
00.01.0025/7/2014Release• ATN_AGW-SID-0004 validated (§3.1.1.2) • ATN_AGW-SID-0005 validated (§3.1.3) • ATN_AGW-SID-0005 calification on option O8 added (§3.1.6) • ATN_AGW-SID-0035 and ATN_AGW-SID- 0036 validated (§3.1.8) • ATN_AGW-SID-0030 reference to bit 29 and WB protocol removed (§3.1.2.8) • Table 3 updated and Figure 7 added (§3.1.2.8) • ATN_AGW-SID-0030 reference to bit 29 and WB protocol removed (§3.1.2.8) • ATN_AGW-SID-0030 reference to bit 29 and WB protocol removed (§3.1.2.8) • Table 3 updated and Figure 7 added (§3.1.2.8) • ATN_AGW-SID-0030 idem (§3.1.3.2), ATN_AGW-SID-0031 idem (§3.1.3.2), ATN_AGW-SID-0031 idem (§3.1.3.2), ATN_AGW-SID-0031 idem (§3.1.3.2) • ATN_AGW-SID-0031 idem (§3.1.3.2) • ATN_AGW-SID-0030 idem (§3.1.3.2) • ATN_AGW-SID-0030 idem (§3.1.3.2) • ATN_AGW-SID-0030 idem (§3.1.3.2) • ATN_AGW-SID-0030 idem (§3.1.3.2) • ATN_AGW-SID-0005 verification Method updated (§3.1.1) • Acronyms updated (§3.1.2.1) • Acronyms updated (§3.1.2.4) • ATN_AGW-SID-0002 updated (§3.1.2.6), reference to ARINC741p2 updated (§3.1.2.6) reference to ARINC741p2 updated (§3.1.2.6) reference to ARINC741p2 updated (§3.1.2.8)00.01.018/12/2014Final• Clarification added as approver and INMARSAT added as approver and INMARSAT added as approver and INMARSAT added as approver and INMARSAT added on interface definition sharing with ESA life project (§1.1) • Clarification added on interface definition sharing with ESA life project (§1.1) • Clarification added on interface definition sharing with ESA life projec				· · · · · · · · · · · · · · · · · · ·
00.01.0025/7/2014Release• ATN_AGW-SID-0004 validated (§3.1.1.2) • ATN_AGW-SID-0005 validated (§3.1.3) • ATN_AGW-SID-0005 calification on option O8 added (§3.1.6) • ATN_AGW-SID-0035 and ATN_AGW-SID- 0036 validated (§3.1.8) • ATN_AGW-SID-0030 reference to bit 29 and WB protocol removed (§3.1.2.8) • Table 3 updated and Figure 7 added (§3.1.2.8) • ATN_AGW-SID-0030 reference to bit 29 and WB protocol removed (§3.1.2.8) • ATN_AGW-SID-0030 reference to bit 29 and WB protocol removed (§3.1.2.8) • Table 3 updated and Figure 7 added (§3.1.2.8) • ATN_AGW-SID-0030 idem (§3.1.3.2), ATN_AGW-SID-0031 idem (§3.1.3.2), ATN_AGW-SID-0031 idem (§3.1.3.2), ATN_AGW-SID-0031 idem (§3.1.3.2) • ATN_AGW-SID-0031 idem (§3.1.3.2) • ATN_AGW-SID-0030 idem (§3.1.3.2) • ATN_AGW-SID-0030 idem (§3.1.3.2) • ATN_AGW-SID-0030 idem (§3.1.3.2) • ATN_AGW-SID-0030 idem (§3.1.3.2) • ATN_AGW-SID-0005 verification Method updated (§3.1.1) • Acronyms updated (§3.1.2.1) • Acronyms updated (§3.1.2.4) • ATN_AGW-SID-0002 updated (§3.1.2.6), reference to ARINC741p2 updated (§3.1.2.6) reference to ARINC741p2 updated (§3.1.2.6) reference to ARINC741p2 updated (§3.1.2.8)00.01.018/12/2014Final• Clarification added as approver and INMARSAT added as approver and INMARSAT added as approver and INMARSAT added as approver and INMARSAT added on interface definition sharing with ESA life project (§1.1) • Clarification added on interface definition sharing with ESA life project (§1.1) • Clarification added on interface definition sharing with ESA life projec				• Table 2 updated (§3.1.1.1)
00.01.0025/7/2014Release• ATN_AGW-SID-003 clarification on option O8 added (§3.1.1.6) • ATN_AGW-SID-0035 and ATN_AGW-SID- 0036 validated (§3.1.2.8) • ATN_AGW-SID-0030 reference to bit 29 and WB protocol removed (§3.1.2.8) • Table 3 updated and Figure 7 added (§3.1.2.8) • ATN_AGW-SID-0016 no label 377 transmitted by the SDU (§3.1.3.2), ATN_AGW-SID-0016 no label 377 transmitted by the SDU (§3.1.3.2), ATN_AGW-SID-0031 dem (§3.1.3.2), ATN_AGW-SID-0031 dem (§3.1.3.2), ATN_AGW-SID-0016 no label 377 transmitted by the SDU (§3.1.3.2), ATN_AGW-SID-0031 dem (§3.1.3.6) Ongoing action recorded in section §4.1, information on "Review of Design" verification method added in section §3.100.01.018/12/2014DraftUpdated with INMARSAT comments and SJU feedback • Clarification added on interface definition sharing with ESA lifs project (§1.1) • Acronyms updated (§3.1.2.6), reference to ARINC741p2 updated (§3.1.2.6) reference				
00.01.0025/7/2014ReleaseO8 added (\$3.1.1.6) ATN_AGW-SID-0035 and ATN_AGW-SID- 0036 validated (\$3.1.1.8) ATN_AGW-SID-0030 reference to bit 29 and WB protocol removed (\$3.1.2.8) Table 3 updated and Figure 7 added (\$3.1.2.8) ATN_AGW-SID-0033 idem (\$3.1.3.2), ATN_AGW-SID-0033 idem (\$3.1.3.2), ATN_AGW-SID-005 Verification method added in section \$3.1 Updated with INMARSAT comments and SJU feedback • Clarification added on interface definition sharing with ESA Ins project (\$1.1) • ArtN_AGW-SID-0029 updated (\$3.1.2.1) • ATN_AGW-SID-0029 updated (\$3.1.2.6), reference to ARINC741p2 updated (\$3.1.2.8)00.01.018/12/2014Draft• Figures 5 & 6 updated (\$3.1.2.8) • Atl_AGW-SID-0029 updated (\$3.1.2.6), reference to ARINC741p2 updated (\$5.1) • Table 4 added (\$3.1.2.8)00.01.0226/1/2015Final• Clarification added as approver and INMARSAT added as approver and INMARSAT added as reviewer00.01.0226/1/2015Final• Clarification added on interface definition sharing with ESA Ins project (\$1.1)				ATN_AGW-SID-0005 validated (§3.1.1.3)
00.01.0025/7/2014Release• ATN_AGW-SID-0035 and ATN_AGW-SID-0036 validated (§3.1.1.8) • OTN_AGW-SID-0030 reference to bit 29 and WB protocol removed (§3.1.2.8) • Table 3 updated and Figure 7 added (§3.1.2.8) • ATN_AGW-SID-0016 no label 377 transmitted by the 5DU (§3.1.3.6) Ongoing action recorded in section §4.1, information on "Review of Design" verification method added in section §3.1 Updated with INMARSAT comments and SJU feedback • Clarification added on interface definition sharing with ESA Iris project (§1.1) • ATN_AGW-SID-0005 Verification Method updated (§3.1.2.1) • ATN_AGW-SID-0005 Verification Method updated (§3.1.2.8)00.01.018/12/2014Draft• Figures 5 & 6 updated (§3.1.2.6), reference to ARINC741p2 updated (§3.1.2.8)00.01.0226/1/2015Final• ATN_AGW-SID-0024 updated (§3.1.2.6), reference to ARINC741p2 updated				
00.01.0025/7/2014Release0036 validated (§3.1.1.8) • ATN_AGW-SID-0030 reference to bit 29 and WB protocol removed (§3.1.2.8) • Table 3 updated and Figure 7 added (§3.1.2.8) • ATN_AGW-SID-0016 no label 377 transmitted by the SDU (§3.1.3.2), ATN_AGW-SID-0033 idem (§3.1.3.6) Ongoing action recorded in section §3.1 Updated with INMARSAT comments and SJU feedback • Clarification added on interface definition sharing with ESA Iris project (§1.1) • ATN_AGW-SID-005 Verification Method updated (§3.1.2.8)00.01.018/12/2014DraftFinal• ATN_AGW-SID-005 Verification Method updated (§3.1.2.8) • ATN_AGW-SID-005 Verification Method updated (§3.1.2.8)00.01.0226/1/2015Final• ATN_AGW-SID-0029 updated (§3.1.2.6) reference to ARINC741p2 updated (§5.1) • Table 4 added (§3.1.2.8)00.01.0226/1/2015Final• ATN_AGW-SID-005 Verification Added for all requirements Honeywell added as approver and INMARSAT added as reviewer00.01.0226/1/2015Final• ATN_AGW-SID-005 Verification added for all requirements Honeywell added as approver and INMARSAT added as reviewer				
00.01.00 00.01.0025/7/2014Release• ATN_AGW-SID-0030 reference to bit 29 and WB protocol removed (§3.1.2.8) • Table 3 updated and Figure 7 added (§3.1.2.8) • ATN_AGW-SID-0016 no label 377 transmited by the SDU (§3.1.3.2), ATN_AGW-SID-0033 idem (§3.1.3.6) Ongoing action recorded in section §4.1, information on "Review of Design" verification method added in section §3.1 Updated with INMARSAT comments and SJU feedback • Clarification added on interface definition sharing with ESA Iris project (§1.1) • Acronyms updated (§3.1.2.1) • ATN_AGW-SID-005 Verification Method updated (§3.1.1.3)00.01.018/12/2014Draft• Figures 5 & 6 updated (§3.1.2.1) • Figures 5 & 6 updated (§3.1.2.6), reference to ARINC741p2 updated (§3.1.2.6), r				
00.01.00 25/1/2014 Release WB protocol removed (§3.1.2.8) WB protocol removed (§3.1.2.8) Table 3 updated and Figure 7 added (§3.1.2.8) ATN_AGW-SID-0036 index logit ATN_AGW-SID-0033 idem (§3.1.3.6) Onging action recorded in section §4.1, information on "Review of Design" verification method added in section §3.1 Updated with INMARSAT comments and SJU feedback 00.01.01 8/12/2014 B/12/2014 Draft 00.01.02 26/1/2015 Final Clarification added on interface definition sharing with ESA Iris project (§1.1) • ATN_AGW-SID-0005 Verification Method updated (§3.1.2.6), reference to ARINC741p2 updated (§5.1) • Table 4 added (§3.1.2.8) • Clarification added as approver and INMARSAT added as reviewer Updated with and SJU feedback (round 2) • Clarification added on interface definition sharing with ESA Iris project (§1.1) • ATN_AGW-SID-0029 updated (§3.1.2.6), reference to ARINC741p2 updated (§5.1) • Table 4 added (§3.1.2.8) • ALLOCATED TO> attribute added for all requirements • Honeywell added as approver and INMARSAT added as reviewer Updated with and SJU feedback (round 2) • Clarification added on interface definition sharing with ESA Iris project (§1.1)				
00.01.018/12/2014DraftFinal00.01.0226/1/2015FinalFinal00.01.0226/1/2015FinalFinal	00.01.00	25/7/2014	Release	
00.01.018/12/2014Draft00.01.0226/1/2015Final00.01.0226/1/2015Final				
OU.01.01B/12/2014Draft• ATN_AGW-SID-0016 no label 377 transmitted by the SDU (§3.1.3.2), ATN_AGW-SID-0033 idem (§3.1.3.6) Ongoing action recorded in section §4.1, information on "Review of Design" verification method added in section §3.100.01.01B/12/2014Draft• Clarification added on interface definition sharing with ESA Iris project (§1.1) • Acronyms updated (§3.1.2.1) • ACRONYMS updated (§3.1.2.6), reference to ARINC741p2 updated (§5.1) • Table 4 added (§3.1.2.8)00.01.0226/1/2015Final• Clarification added on interface definition sharing with ESA Iris project (§1.1) • Acronyms updated (§3.1.2.8) • Clarification added of crall requirements Honeywell added as approver and INMARSAT added as reviewer00.01.0226/1/2015Final• ATN_AGW-SID-002 tribute inked to P09.49 functional block "Communication -				
ATN_AGW-SiD-0033 idem (§3.1.3.6) Ongoing action recorded in section §4.1, information on "Review of Design" verification method added in section §3.1 Updated with INMARSAT comments and SJU feedback • Clarification added on interface definition sharing with ESA Iris project (§1.1) • Acronyms updated (§3.1.2.1) • ATN_AGW-SID-0005 Verification Method updated (§3.1.1.3) • Figures 5 & 6 updated (§3.1.2.1) • ATN_AGW-SID-0005 Verification Method updated (§3.1.2.1) • ATN_AGW-SID-0005 Verification Method updated (§3.1.2.6), reference to ARINC741p2 updated (§5.1) • Table 4 added (§3.1.2.8)00.01.0226/1/2015Final00.01.0226/1/2015Final				
Ongoing action recorded in section §4.1, information on "Review of Design" verification method added in section §3.1Updated with INMARSAT comments and SJU feedback00.01.018/12/2014Draft00.01.0226/1/2015Final00.01.0226/1/2015Final				transmitted by the SDU (§3.1.3.2),
00.01.018/12/2014DraftInformation on "Review of Design" verification method added in section §3.100.01.018/12/2014DraftFinal00.01.0226/1/2015FinalFinal				
00.01.018/12/2014DraftFinalVerification method added in section §3.100.01.0226/1/2015FinalFinalClarification method added in section §3.100.01.0226/1/2015FinalClarification added on interface definition sharing with ESA Iris project (§1.1)00.01.0226/1/2015Final				
00.01.018/12/2014DraftUpdated with INMARSAT comments and SJU feedback00.01.018/12/2014DraftClarification added on interface definition sharing with ESA Iris project (§1.1)00.01.018/12/2014DraftFigures 5 & 6 updated (§3.1.2.1)00.01.0226/1/2015FinalArronym updated (§3.1.2.8)00.01.0226/1/2015FinalArronym updated (§3.1.2.8)00.01.0226/1/2015FinalArronym updated (§3.1.2.8)00.01.0226/1/2015FinalArronym updated update				
00.01.018/12/2014DraftSJU feedback00.01.018/12/2014DraftClarification added on interface definition sharing with ESA Iris project (§1.1)00.01.018/12/2014DraftFigures 5 & 6 updated (§3.1.2.1)00.01.028/12/2014DraftFigures 5 & 6 updated (§3.1.2.1)00.01.0226/1/2015FinalFinal00.01.0226/1/2015FinalFinal				
00.01.018/12/2014Draft• Clarification added on interface definition sharing with ESA Iris project (§1.1) • Acronyms updated (§3.1.8) • ATN_AGW-SID-0005 Verification Method updated (§3.1.1.3) • Figures 5 & 6 updated (§3.1.2.1) • ATN_AGW-SID-0029 updated (§3.1.2.6), reference to ARINC741p2 updated (§5.1) • Table 4 added (§3.1.2.8)00.01.0226/1/2015Final• Clarification added as approver and INMARSAT added as reviewer00.01.0226/1/2015Final• Clarification added on interface definition sharing with ESA Iris project (§1.1)00.01.0226/1/2015Final				
00.01.018/12/2014DraftSharing with ESA Iris project (§1.1)00.01.018/12/2014Draft- Acronyms updated (§3.1.2.1)00.01.018/12/2014Draft- Artn_AGW-SID-0005 Verification Method updated (§3.1.2.1)00.01.0226/1/2015Final- Artn_AGW-SID-0029 updated (§3.1.2.6), reference to ARINC741p2 updated (§5.1)00.01.0226/1/2015Final- Artn_AGW-SID-0029 updated (§3.1.2.8)00.01.0226/1/2015Final- Artn_AGW-SID-0029 updated (§5.1)00.01.0226/1/2015Final- Artn_AGW-SID-0029 updated (§5.1)00.01.0226/1/2015Final- Artn_AGW-SID-0029 updated (§5.1)00.01.0226/1/2015Final- Artn_AGW-SID-0029 updated (§5.1)00.01.0226/1/2015Final- Artn_AGW-SID-0029 updated (§1.1)00.01.0226/1/2015Final- Artn_AGW-SID-0029 updated as approver and INMARSAT added as reviewer00.01.0226/1/2015Final- Artn_AGW-SID-0029 updated (§1.1)				
00.01.018/12/2014Draft• Acronyms updated (§1.8)00.01.018/12/2014Draft• ATN_AGW-SID-0005 Verification Method updated (§3.1.2.1)00.01.028/12/2014Draft• Figures 5 & 6 updated (§3.1.2.1) • ATN_AGW-SID-0029 updated (§3.1.2.6), reference to ARINC741p2 updated (§5.1) • Table 4 added (§3.1.2.8)00.01.0226/1/2015Final• Clarification added as approver and INMARSAT added as reviewer00.01.0226/1/2015Final• ALLOCATED TO> attribute linked to P09.49 functional block "Communication -				
00.01.018/12/2014Draft• ATN_AGW-SID-0005 Verification Method updated (§3.1.1.3) • Figures 5 & 6 updated (§3.1.2.1) • ATN_AGW-SID-0029 updated (§3.1.2.6), reference to ARINC741p2 updated (§3.1.2.6) reference to ARINC741p2 updated (§3.1.2.8) <allocated to=""> attribute added for all requirements Honeywell added as approver and INMARSAT added as reviewer00.01.0226/1/2015Final<allocated to=""> attribute linked to P09.49 functional block "Communication -</allocated></allocated>				
00.01.018/12/2014Draftupdated (§3.1.1.3)00.01.018/12/2014DraftFigures 5 & 6 updated (§3.1.2.1)ATN_AGW-SID-0029 updated (§3.1.2.6), reference to ARINC741p2 updated (§5.1)ATN_AGW-SID-0029 updated (§3.1.2.6), reference to ARINC741p2 updated (§5.1)Table 4 added (§3.1.2.8)				
00.01.018/12/2014Draft• Figures 5 & 6 updated (§3.1.2.1) • ATN_AGW-SID-0029 updated (§3.1.2.6), reference to ARINC741p2 updated (§5.1) • Table 4 added (§3.1.2.8) </td <td></td> <td></td> <td></td> <td></td>				
00.01.01 8/12/2014 Draft • ATN_AGW-SID-0029 updated (§3.1.2.6), reference to ARINC741p2 updated (§5.1) • Table 4 added (§3.1.2.8) • Table 4 added (§3.1.2.8) • ALLOCATED TO> attribute added for all requirements Honeywell added as approver and INMARSAT added as reviewer Updated with and SJU feedback (round 2) • Clarification added on interface definition sharing with ESA Iris project (§1.1) • ALLOCATED TO> attribute linked to P09.49 functional block "Communication -				
 Table 4 added (§3.1.2.8) ALLOCATED TO> attribute added for all requirements Honeywell added as approver and INMARSAT added as reviewer Updated with and SJU feedback (round 2) Clarification added on interface definition sharing with ESA Iris project (§1.1) Sharing with ESA Iris project (§1.1) ALLOCATED TO> attribute linked to P09.49 functional block "Communication - 	00.01.01	8/12/2014	Draft	
00.01.02 26/1/2015 Final Final				
00.01.02 26/1/2015 Final Final requirements Honeywell added as approver and INMARSAT added as reviewer Updated with and SJU feedback (round 2) • Clarification added on interface definition sharing with ESA Iris project (§1.1) • ALLOCATED TO> attribute linked to P09.49 functional block "Communication -				• Table 4 added (§3.1.2.8)
00.01.02 26/1/2015 Final Final requirements Honeywell added as approver and INMARSAT added as reviewer Updated with and SJU feedback (round 2) • Clarification added on interface definition sharing with ESA Iris project (§1.1) • ALLOCATED TO> attribute linked to P09.49 functional block "Communication -				
00.01.02 26/1/2015 Final Honeywell added as approver and INMARSAT added as reviewer 00.01.02 26/1/2015 Final Clarification added on interface definition sharing with ESA Iris project (§1.1) <allocated to=""> attribute linked to P09.49 functional block "Communication -</allocated>				
00.01.02 26/1/2015 Final INMARSAT added as reviewer 00.01.02 26/1/2015 Final Clarification added on interface definition sharing with ESA Iris project (§1.1) <allocated to=""> attribute linked to P09.49 functional block "Communication -</allocated>				
00.01.02 26/1/2015 Final Updated with and SJU feedback (round 2) • Clarification added on interface definition sharing with ESA Iris project (§1.1) • ALLOCATED TO> attribute linked to P09.49 functional block "Communication -				
00.01.02 26/1/2015 Final • Clarification added on interface definition sharing with ESA Iris project (§1.1) <allocated to=""> attribute linked to P09.49 functional block "Communication -</allocated>				
00.01.02 26/1/2015 Final Final Sharing with ESA Iris project (§1.1) ALLOCATED TO> attribute linked to P09.49 functional block "Communication -				
00.01.02 26/1/2015 Final <a>ALLOCATED TO> attribute linked to P09.49 functional block "Communication -				
<allocated to=""> attribute linked to P09.49 functional block "Communication -</allocated>	00 01 02	26/1/2015	Final	
P09.49 functional block "Communication -	00.01.02	20/1/2013		ALLOCATED TO> attribute linked to
				A/G datalink"

Intellectual Property Rights (foreground)

This deliverable consists of SJU foreground.

founding members



Avenue de Cortenbergh 100 | B -1000 Bruxelles www.sesarju.eu

4 of 45

Table of Contents

E)	(ECUT	IVE SUMMARY	.7
1	INTR	ODUCTION	.8
	1.1	PURPOSE OF THE DOCUMENT	
	1.2	INTENDED READERSHIP	
	1.3	INPUTS FROM OTHER PROJECTS	
	1.4	DOCUMENT OVERVIEW	10
	1.5 1.6	FUNCTIONAL BLOCK IDENTIFICATION	
	1.6.1		12
	1.6.2		
	1.6.3		13
	1.7	GLOSSARY OF TERMS	
	1.8	ACRONYMS AND TERMINOLOGY	15
2	FUN	CTIONAL BLOCK(S) AND INTERFACE(S) OVERVIEW	18
	2.1 2.1.1 2.1.2	Functional block "SATCOM Subnetwork management" ATSU-SDU Interface Overview.	18 19
	2.1.3		
3	DET	AILED INTERFACE REQUIREMENTS	20
	3.1	GENERAL REQUIREMENTS	20
	3.1.1	Interface "SATCOM Subnetwork access" ATSU-SDU Requirements	20
	3.1.2		
	3.1.3	Interface "SATCOM status" ATSU-SDU Requirements	35
4	ASS	UMPTIONS	43
	4.1	ONGOING ACTIONS	43
5	REF	ERENCES	14
	5.1	INTERNATIONAL STANDARDS	
	5.2	IRIS PRECURSOR PROJECT DOCUMENTS	
	5.3	SESAR DOCUMENTATION	14

founding members



List of tables

Table 1: Requirements Layout	. 11
Table 2: Services that can be used in same time	
Table 3: Label 271 bit 26 to 28 (connectivity status)	
Table 4: Relationship between label 270 and label 271 transmitted by the SDU	
Table 4: Relationship between label 270 and label 271 transmitted by the SDU	42

List of figures

Figure 1: End-End System Architectural Concept	8
Figure 2: Iris Precursor system Delivery Boundaries	9
Figure 3: Iris Precursor system Functional block Identification for airborne subsystem	
Figure 4: Basis for the SNDCF	
Figure 5: "ATN join" sequence diagram (with default AGR)	
Figure 6: "ATN leave/join" sequence diagram (handover to backup AGR)	
Figure 7: Typical "P15.2.5 Iris Precursor" sequence diagram (Williamsburg protocol)	

founding members



Avenue de Cortenbergh 100 | B -1000 Bruxelles www.sesarju.eu

6 of 45

Executive summary

Iris is the European Space Agency's (ESA) program to develop a comprehensive satellite ATM system for SESAR based on a global communication standard.

As part of incrementally working towards the long-term Iris goals, the Iris Precursor service will provide air-ground communications for initial 4D flight path control by 2018.

This document describes an interface allowing the ATSU to transmit and receive ATN/OSI packets over a SATCOM INMARSAT system.

- The objective is to work on definition that minimizes the impacts on the both systems ATSU-SDU SATCOM and on the interface between the two systems. The industry standard ARINC 429 physical interface will be used; such an interface already exists between the Air Traffic Services Unit (ATSU) and the Satellite Data Unit (SDU) and is currently used to support the transfer of ACARS format messages.
- The purpose of the IRS is to specify interface requirements to be met by the participating functional blocks. It includes a synthetic description of the functional blocks, defines the message structure and protocols which govern the interchange of data, and identifies the communication paths along which the data is expected to flow.

founding members



Avenue de Cortenbergh 100 | B -1000 Bruxelles www.sesarju.eu

7 of 45

1 Introduction

1.1 Purpose of the document

This document defines and allocates the set of requirements applicable to the Iris Precursor system for the ATSU-SDU interface aspects for implementations of data link services supporting ATS in continental or oceanic airspace.

Figure below illustrates, as a block diagram, how the Iris Precursor system is expected to be introduced into an ATN/OSI system, operating alongside the existing VDL Mode 2 service.

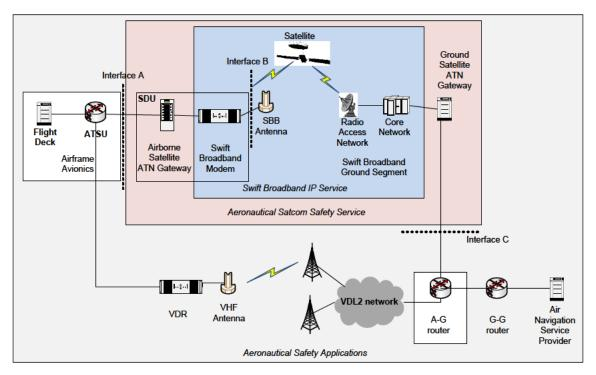


Figure 1: End-End System Architectural Concept

The Iris Precursor system will provide the Aeronautical SATCOM Safety Services, as per [SRD Iris Precursor system].

The end-end communications system architecture utilises for this prototype the SwiftBroadband system as the core satellite communications infrastructure for provision of SATCOM connectivity.

founding members



Figure below depicts the Iris Precursor system boundaries in accordance with [SDD Iris Precursor system].

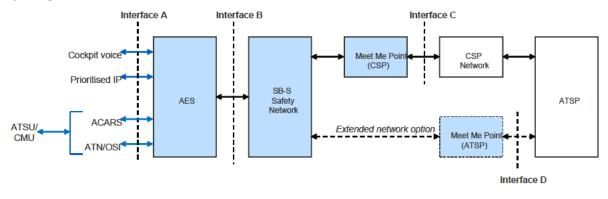


Figure 2: Iris Precursor system Delivery Boundaries

Four interfaces are defined:

- Interface 'A' to the ATSU. This marks the technical boundary for the SwiftBroadband system on the aircraft for ATN/OSI and ACARS data services, and the boundary to which practical measurements can be made regarding end-to-end transit delay performance of the SB-S Safety Service.
- Interface 'B' at the air interface to the AES antenna: This is the defined service boundary for air-to-ground communication service provision for both Link 2000+ and I4D services, and hence marks the contractual and safety service boundary for ISP provision on the air side. Specifically 'network availability' is defined at this point.
- Interface 'C' at the boundary to another CSP: This is the technical and service boundary for the SwiftBroadband system on the ground for the baseline service option. It marks the contractual and safety service boundary for ISP provision to CSPs.
- Interface 'D' at the boundary to an ATSP: This is an extension to the technical and service boundary for the SwiftBroadband system for service delivery direct to ATSPs.

→ The scope of this document is Interface 'A' to the ATSU.

- 1. interfaces B & C are covered by SDD INMARSAT document [SDD Iris Precursor system] - INMARSAT confirmed that those interfaces will be verified as part of ESA Iris project
- 2. the air-ground message format and how application message are encapsulated are described in the SDD INMARSAT [SDD Iris Precursor system]

The objective is to work on definition that minimizes the impacts on the both systems ATSU-SDU SATCOM and on the interface between the two systems. The industry standard ARINC 429 physical interface will be used; such an interface already exists between the Air Traffic Services Unit (ATSU) and the Satellite Data Unit (SDU) and is currently used to support the transfer of ACARS format messages. It is intended that the ACARS messaging has to transit in same time on this interface.

founding members



Avenue de Cortenbergh 100 | B -1000 Bruxelles www.sesarju.eu

9 of 45

The ATSU-SDU interface to support ACARS messaging is defined in ARINC 741 and has to be extended to include the exchange of CLNP packets and ISH PDU for ATN/OSI support.

1.2 Intended readership

The following readers should be interested in this document:

- Members of project developing functional requirements for the satellite/ground segment should verify that the airborne and satellite/ground segments are compatible.
- Developers of ATSU and SDU equipment should read and further elaborate the technical requirements captured in this document.

1.3 Inputs from other projects

N/A

1.4 Document Overview

The purpose of the IRS is to specify interface requirements to be met by the participating functional blocks. It includes a synthetic description of the functional blocks, defines the message structure and protocols which govern the interchange of data, and identifies the communication paths along which the data is expected to flow.

1.5 Requirements Definitions – General Guidance

This section introduces the general guidance on requirements used in the next sections.

In order to enable the import of SE Data in the SESAR SE Repository, the layout described in Templates and Toolbox User Manual [3] is used and illustrated below.

[REQ]	
Identifier	

Identifier	< Each requirement is uniquely identified as it aids in requirements tracing>
Requirement	< This attribute contains the statement of the requirement>
Title	< This attribute contains the title of the requirement. This attribute is optional and was designed to help the projects identify different requirements via a short text rather than the identifier> Not used for the purpose of this IRS
Status	<in progress=""> - if the requirement is applicable; <deleted> - if it is no longer applicable and thus has been deleted; <validated> - if the requirement has been validated within exercises.</validated></deleted></in>
Rationale	< The rationale should be a short text, a summary, of the reasoning behind the need of this requirement and could also point to any supporting analysis, trade study, modelling, simulation, or other substantive objective evidence>

founding members



Avenue de Cortenbergh 100 | B -1000 Bruxelles www.sesarju.eu

10 of 45

Category	<design> - Design requirements limit the options open to the designer of a solution by</design>
Calegory	imposing immovable boundaries and limits (e.g., the system shall incorporate a legacy or provided system element, or certain data shall be maintained in an on-line
	repository). <functional> - Functional requirements describe the system or system element functions or tasks to be performed.</functional>
	Interface> - Interface requirements are the definition of how the system is required to
	interact with external systems (external interface), or how system elements within the system, including human elements, interact with each other (internal interface).
	and to use the information that has been exchanged.
	<operational> - Operational requirements state operational attributes of a system</operational>
	needed for the effective and/or efficient provision/use of ATS to meet the operational objectives.
	<performance> - Performance requirements define the extent or how well, and under</performance>
	what conditions, a function or task is to be performed. These are quantitative
	requirements of system performance and are verifiable individually. Note that there may be more than one performance requirement associated with a single function, functional
	requirement, or task.
Validation Method	<live trial=""> - Live trials involve the deployment of prototypes of operational tools and/or</live>
	the use of proposed procedures in live operation. They have the advantage of exposing
	the proposed concept to reality but inevitably place high demands on rigorous safety
	assessment and understanding the effects (positive and negative) on impacted traffic.
	To gain maximum assessment benefit, a live trial should be run for an extended period of data collection. It must be understood that in experimental terms a live trial takes
	place in an uncontrolled situation, so experiments and data collections are often not
	easily repeatable or comparable with pre-trial operations. Live trials will generally be
	very expensive to set up and run, and hence they should only be carried out when
	justified by a high level of confidence in the proposed concept.
	<expert (judgement="" analysis)="" group=""> - Judgemental techniques involve having a team</expert>
	of subject matter experts participate in a structured review of a proposed concept. Well- known techniques exist, such as Delphi Methods. This technique should be used
	particularly to review immature concepts. A typical assessment would involve eliciting
	and recording the opinions from a representative group of experts – opinions will be
	recorded in accordance with the plans. The exercise could be in the form of a meeting,
	at which the validation team facilitates the discussions or it could be purely paper-
	based, circulating specific information and questionnaires e.g. by mail or e-mail to the
Verification Method	experts. <review design="" of=""> - A set of activities whose purpose is to evaluate the suitability,</review>
v shiloudon motiou	adequacy, effectiveness, and sometimes the efficiency of a set of specifications. Design
	review can be used to evaluate product, process, and system specifications. In this
	context, an effective set of specifications is one that has the potential to achieve
	planned results or realize planned activities.
	obtain very accurate quantitative data for analysis.
	<test> - An action by which the operability, supportability, or performance capability of an item is quantitatively verified when subjected to controlled conditions that are real or simulated. These verifications often use special test equipment or instrumentation to</test>

[REQ Trace]

Relationship	Linked Element Type	Identifier	Compliance

Table 1: Requirements Layout

The "REQ Trace" table is composed of four columns, namely:

- **Relationship** specifies the type of link (e.g. <SATISFIES>, <ALLOCATED_TO>). This column can have only one value.
- Linked Element Type As the different type of links can connect different types of elements (SE and reference data), the element type needs to be specified. This column can have only one value for example <ATMS Requirement> for a requirement defined in the SESAR documents having templates (e.g. DOD, OSED, SPR, INTEROP, TS).

02

Avenue de Cortenbergh 100 | B -1000 Bruxelles www.sesarju.eu

11 of 45

- **Identifier** contains the identifier of the element (SE or reference data) to which the requirement is linked. This column should only contain one identifier.
- **Compliance** the compliance cell, is included in any row that corresponds to a link, however it is only relevant for <SATISFIES> links.
 - For the <SATISFIES> link type, the compliance gives a rough estimate on how well this requirement meets the referenced requirement. It can have one of the following values:
 - Full> when the requirement is 100% compliant with the linked requirement
 - <Partial> when the requirement is not 100% compliant with the linked requirement
 - <None> when the requirement is linked to but does not meet the linked requirement due to specific reasons (e.g. technology etc.).
 - For all other types of links, the compliance is N/A which indicates that it is not applicable.

1.6 Functional block Identification

Figure below identifies the functional blocks in both ATSU and SDU.

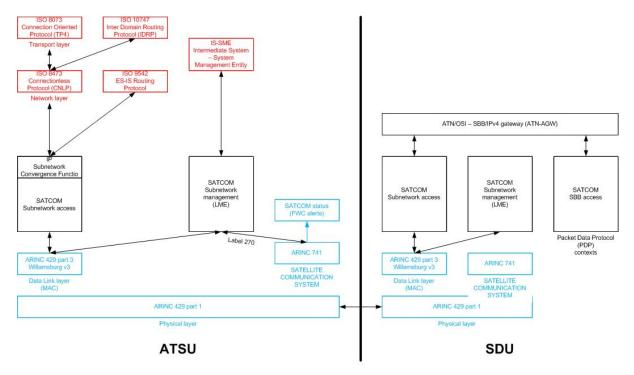


Figure 3: Iris Precursor system Functional block Identification for airborne subsystem

Note: the light blue boxes depict the functions already supported by ATSU and SDU, typically to support ACARS A/G communications. Red boxes refer to upper layers of communication stack in ATSU, while black boxes depict novelties or adaptations in both ATSU and SDU.

The ATN Aircraft Gateway (ATN-AGW) (shown on figure 1 as 'Airborne ATN satellite Gateway') is implemented within the AES Satellite Data Unit and acts as a simple relay of ATN/OSI messages between the ARINC 429 bus and the subnetwork service supported over SwiftBroadband. Air-to-ground datagrams received from the Airborne Router within the ATSU are encapsulated in IP packets by the ATN-AGW and forwarded towards SB-S Safety Network; similarly ground-to-air datagrams founding members



Avenue de Cortenbergh 100 | B -1000 Bruxelles www.sesarju.eu

12 of 45

received encapsulated in IP packets are extracted and forwarded to the Airborne Router via the ARINC 429 bus.

The ATN-AGW therefore acts as the aircraft endpoint for the SB-S Mobile Sub-Network service for delivery of ATN/OSI traffic over the satellite link. It is implemented in the SDU to avoid significant changes to the Airborne Router functionality within the ATSU.

1.6.1 Functional block "SATCOM Subnetwork access"

The functional block "SATCOM Subnetwork access" is in charge of providing the SN-Service required for user data exchange, typically CLNP packets or ISH PDUs.

1.6.2 Functional block "SATCOM Subnetwork management"

The functional block "SATCOM Sub-network management" is in charge of providing connectivity information needed by the airborne router, typically "join" and "leave" events.

1.6.3 Functional block "SATCOM status"

The functional block "SATCOM status" is in charge of providing ARINC 741-defined information, typically those included in label 270. This functional block is identified to ensure compatibility with already implemented functions in ATSU, typically ACARS and alerts reporting to flight deck.

1.7 Glossary of terms

Aeronautical mobile-satellite (R) service (AMS(R)S)(): An aeronautical mobile-satellite service reserved for communications relating to safety and regularity of flights, primarily along national or international civil air routes.

Unicast: the one-to-one transmission of data packets to one specified destination

Multicast: the one-to-many transmission of data packets to interested destinations

Broadcast: the one-to-all transmission of data packets to all possible destinations

Communication protocol: A set of rules defining how network entities interact with each other, including both syntactic and semantic definitions

Layered protocol: A class of communication protocols that is sub-divided into separate layers, each of which performs distinct functions.

Protocol stack: A specific instance of a layered protocol that defines the communication protocol.

The satellite communication system developed within the Iris Programme supports several protocols in parallel, each with its own terminology. The ISO-OSI reference protocol stack terminology is used for describing these protocols.

Physical Layer: The physical layer defines the Satellite Communication System waveform, including modulation and coding.

Link Layer: The link layer defines the media access method (often referred to as MAC - Media access control) as well as framing, formatting and error control (often referred to as LLC - logical link control).

founding members



Avenue de Cortenbergh 100 | B -1000 Bruxelles www.sesarju.eu

Network Layer: The network layer defines the format of en-to-end data packets, as well as routing of packets within the network

Transport layer: The transport layer defines end-to-end functionalities such as reliable/unreliable data transport, flow and congestion control.

The transport layer operates end-to-end, and is implemented only in the end systems. Therefore, it has no direct impact on the Satellite Communication system. However, the mechanisms of the transport layer have to be carried, in the form of overhead on network layer packets and additional packets.

Ground Segment (GS): The collection of all entities in the System located on ground.

User Terminal (also called Airborne Earth Station - AES): The avionics onboard the aircraft that implements the communication protocol and provides the interface to other on-board elements via an on-board network.

Air Navigation Service Provider (ANSP): a body that manages flight traffic on behalf of a company, region or country.

Transaction: The basic unit of interaction between peer parties used for operational, safety and performance assessments. An interaction includes one or more operational messages that are transmitted using the same communication medium from one party to the other. It also includes related message activities, i.e. message identification, message composition, and message recognition.

Connection Establishment Delay: Connection establishment delay, as defined in ISO 8348, includes a component, attributable to the called subnetwork (SN) service user, which is the time between the SN-CONNECT indication and the SN-CONNECT response. This user component is due to actions outside the boundaries of the satellite subnetwork and is therefore excluded from the AMS(R)S specifications.

Data Transfer Delay requirements are set by the need to assure that data link messages are delivered through the communications system in a timely manner. The measured transfer delay characteristics of a subnetwork and its elements are normally characterized by data which, plotted as a histogram, appear as an probability distribution having a biased offset (latency) from the zero value. The DO270 expresses three different values of transfer delay the latency, the mean value (transit delay) and the 95th-percentile value. These values are the minimum necessary to combine properly the delay data of individual elements, systems and subnetworks for aggregated delay values (e.g., for "end-through-end" delays). (RTCA DO 270).

Data Transfer Latency of the AMS(R)S System is defined under conditions of no user traffic loading other than the test block itself; however, normal system management traffic and protocol overhead traffic are expected to be present, due to management entities internal to the subnetwork. Thus, latency is the minimum delay that can be expected within the system, and accounts for the relatively fixed delay components such as propagation delay, component transmission speeds, and latent buffering.[RTCA DO-270 Section 2.2.5.1.4].

Data Transit Delay: in packet data system, the elapsed time between a request to transmit an assembled data packet and an indication at the receiving end that the corresponding packet has been received and is ready to be used.

Validation: the process which demonstrates the conformance of the system to the user needs

Note: The SATCOM system is only verified against the SRD requirements to transport messages from the aircraft antenna to the attachment point of the GES within the defined coverage and within the defined performance parameters. To validate that this SATCOM service is suitable to support operational application, additional activities are needed, founding members



Avenue de Cortenbergh 100 | B -1000 Bruxelles www.sesarju.eu

including the procedures and the HMI in the ATS Units and in the cockpit. Validation therefore requires the contribution of multiple actors. The end result of the validation is a safety assessment submitted respectively by the aircraft operator or by the ATSP to their competent authorities. The COM SP is not legally responsible for this latter process.

Verification: the process which demonstrates the conformance of the SATCOM system to applicable requirements.

PDP context: A Packet Data Protocol (PDP) context transfers information about data connections between the SwiftBroadband terminal and the Inmarsat Network. The PDP context defines connection aspects such as routing, QoS and security. The SwiftBroadband terminal opens a primary PDP context or a secondary PDP context, depending on the IP data connection type.

ORT: The Owner Requirements Table (ORT) is a table of configuration data that is used to customize the operation of the AES. The ORT is split in to two sub ORTs known as the "Secure ORT" and the "User ORT." The Secure ORT holds configuration data which if changed would affect the certification of the aircraft. The User ORT holds configuration data which if changed would not affect the certification of the aircraft. (Refer to ARINC 781)

ATSU (Air Traffic Services Unit) is the main component of Airbus ATIMS (Air Traffic and Information Management. System) – in this document the term ATSU refers to this airborne communication unit installed on Airbus aircraft family.

Acronym	Definition
ACARS	Aircraft Communications Addressing and Reporting System
ACD	Aircraft Control Domain
AES	Aeronautical Earth Station
AISD	Airline Information Services Domain
AMS(R)S	Aeronautical Mobile Satellite (Route) Service
АТС	Air Traffic Control
ATIMS	Air Traffic & Information Management System
АТМ	Air Traffic Management
ATN	Aeronautical Telecommunication Network
ATS	Air Traffic Services
ATSP	Air Traffic Service Provider
ATSU	Air Traffic Services Unit
BGAN	Broadband Global Area Network
ВОР	Bit Oriented Protocol

1.8 Acronyms and Terminology

founding members



Avenue de Cortenbergh 100 | B -1000 Bruxelles

www.sesarju.eu

Acronym	Definition		
СМИ	Communication Management Unit		
CSP	Communication Service Provider		
E-ATMS	European Air Traffic Management System		
EUROCAE	European Organisation for Civil Aviation Equipment		
FANS	Future Air Navigation System		
FDU	Frame Data Unit		
FWC	Flight Warning Computer		
GFI	General Format Identifier		
I4D	Initial 4D (Trajectory Management)		
ICD	Interface Control Document		
IRS	Interface Requirement Specification		
ORT	Owner Requirements Table		
OSED	Operational Service and Environment Definition		
OSI	Open System Interconnection		
PDP	Packet Data Protocol		
PDU	Protocol Data Unit		
RTCA	Radio Technical Commission for Aeronautics		
SAL	System Address Label		
SBB	SwiftBroadband (aeronautical derivative of the BGAN service)		
SDM	System Definition Manual		
SDU	Satellite Data Unit		
SE	System Engineering		
SESAR	Single European Skies ATM Research		
SESAR Programme	The programme which defines the Research and Development activities and Projects for the SJU		
SID	System Interface Document		

founding members



Avenue de Cortenbergh 100 | B -1000 Bruxelles

www.sesarju.eu

Acronym	Definition
SJU	SESAR Joint Undertaking
SJU Work Programme	The programme which addresses all activities of the SESAR Joint Undertaking
SPR	Safety and Performance Requirements
SRD	System Requirements Document
SSM	Sign/Status Matrix
TAD	Technical Architecture Description
TS	Technical Specification
UT	User Terminal
VDL	VHF DataLink

founding members



Avenue de Cortenbergh 100 | B -1000 Bruxelles www.sesarju.eu

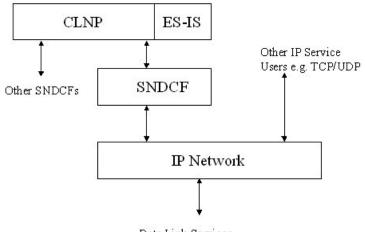
17 of 45

2 Functional block(s) and Interface(s) Overview

2.1 Functional block Overview

2.1.1 Functional block "SATCOM Subnetwork access" ATSU-SDU Interface Overview

The exchange of CLNP packets over the SBB IP Network is achieved via a suitable Subnetwork Dependent Convergence Function (SNDCF) which adapts the generic inter-layer interface presented from CLNP to the specific service interface presented by the subnetwork. The basis for the SNDCF for the SB-S network is using the model shown in Figure below.



Data Link Services

Figure 4: Basis for the SNDCF

SNDCF provides a relatively simple set of features to support SN-UNITDATA.Request and Indication primitives to/from the network layer, including presentation of user data to/from the subnetwork layer. CLNP packets become the payload of an IP packet with a protocol identifier of ISO-IP.

Note: provisions to support compression mechanisms will be defined (Local reference "LREF" compression as specified in 3.7.4 "SNDCF for ISO/IEC 8208 mobile subnetworks" – or others) but not foreseen to be activated in the scope of this project.

founding members



2.1.2 Functional block "SATCOM Subnetwork management" ATSU-SDU Interface Overview

The ATN-AGW will establish a PDP Context for its own use and try to establish a connexion to the ground peer entity. Once successfully established, the ATN-AGW sends a JOIN event to the ATSU (Airborne Router IS-SME) via the ARINC 429 bus. It will also resolve the IP Address of the default Air/Ground ATN Router (ATN-GGW) using the DNS.

Then, the ATSU reacts to the Join Event by generating an ISH PDU and passing it to the ATN-AGW for downlink to the default ATN Air/Ground Router. ATN-AGW encapsulates the ISH PDU in an IP Packet and sends it to the ATN-GGW.

When the ISH is received by the ATN-GGW, the ATN-GGW reacts by generating its own ISH PDU and sending it back to the source IP Address. It will be routed back to the ATN-AGW in an IP Packet. The ATN-AGW will de-encapsulate the ISH PDU and forward it to the ATSU where it is used to generate an entry in the router's forwarding table i.e. an entry that indicating that any packet addressed to the ATN-GGW Network Address should be sent via the SATCOM link.

Route Termination is triggered when the ATN-AGW recognises that connectivity has been lost and issuing a LEAVE event to the respective IS-SME entity in the Airborne Router.

2.1.3 Functional block "SATCOM status" ATSU-SDU Interface Overview

This interface provides periodic ARINC labels already sent as per ARINC 741 – those labels are typically used to exchange status between ATSU and SDU:

- Label 377: Equipment ID
- Label 172: Subsystem Identifier
- Label 270: ATSU Status
- Label 270: SDU Status

founding members



3 Detailed Interface Requirements

3.1 General Requirements

Note: Verification Method for requirements in sections 3.1.3.1, 3.1.3.2 and 3.1.3.6 is set to <Review of Design> provided that the supplier will give to the Project the proper visibility of the test phase at subsystem level. Under this constraint, these requirements are not intended to be verified again by Airbus during ATSU-SDU integration phase.

3.1.1 Interface "SATCOM Subnetwork access" ATSU-SDU Requirements

3.1.1.1 Operations

[REQ]

Identifier	ATN_A	ATN_AGW-SID-0001			
Requirement	The Pr	The Precursor System shall provide simultaneous ACARS and ATN/OSI			
	networ	k services to the ATS	and AOC applications.		
Title					
Status	<valid< td=""><td>ated></td><td></td><td></td></valid<>	ated>			
Rationale	The Pr	The Precursor System shall be compatible with and interface to the current			
	ACAR	ACARS network.			
Category	<oper< td=""><td colspan="3"><operational></operational></td></oper<>	<operational></operational>			
Validation Method	<expe< td=""><td colspan="3"><expert (judgement="" analysis)="" group=""></expert></td></expe<>	<expert (judgement="" analysis)="" group=""></expert>			
Verification Method	<test></test>	>			
[REQ Trace]					
Relationship	Linked Element Type Identifier C			Compliance	
<satisfies></satisfies>	<pre><srd requirement=""> PREC-CSY-0200 <full></full></srd></pre>			<full></full>	
<allocated_to></allocated_to>		<functional block=""></functional>	Communication - A/G datalink	N/A	

[REQ]

Identifier	ATN A	ATN AGW-SID-0002			
Requirement	3 of the	The interface between ATSU and SDU shall be based on ARINC 429 Version 3 of the bit-oriented bit-oriented (Williamsburg) protocol (BOP) as specified in ARINC SPECIFICATION 429 PART 3			
Title					
Status	<valid< td=""><td>ated></td><td></td><td></td></valid<>	ated>			
Rationale	ACAR The SI	The Precursor System shall be compatible with and interfaced to the current ACARS network. The SDU shall provide an ARINC 429 compliant interface to the ATSU/CMU. See below			
Category	<desig< td=""><td colspan="3"><design></design></td></desig<>	<design></design>			
Validation Method	<expe< td=""><td colspan="3"><expert (judgement="" analysis)="" group=""></expert></td></expe<>	<expert (judgement="" analysis)="" group=""></expert>			
Verification Method	<revie< td=""><td colspan="3"><review design="" of=""></review></td></revie<>	<review design="" of=""></review>			
[REQ Trace]					
Relationship		Linked Element Type	Identifier	Compliance	
<satisfies></satisfies>		<srd requirement=""></srd>	PREC-CSY-0200	<full></full>	
<satisfies></satisfies>		<sdd requirement=""></sdd>	IRISP-SDU-0030	<full></full>	
<allocated_to></allocated_to>		<functional block=""></functional>	Communication - A/G datalink	N/A	

founding members



Avenue de Cortenbergh 100 | B -1000 Bruxelles

www.sesarju.eu

It's assumed that ACARS and ATN/OSI have to be provided simultaneously, the table hereafter depicts the possible combinations between legacy ACARS over classic Aero, ACARS over SBB and ATN/OSI that can be used in same time over the ARINC 429 interface.

ACARS over Classic aero	ACARS over SBB (AGGW)	ATN over SBB	Possible cases	ARINC 429 interface	Typical configuration
No	No	No	N/A		
No	No	Yes	Yes (ATN only)	Williamsburg protocol ∀3	Iris Presursor typical configuration with ATSU and SDU SBB
No	Yes	No	Yes (ACARS over SBB only)	Williamsburg protocol V1 recommended – out of Iris Precursor scope	SDU SBB connected to an ATSU legacy (not ATN/OSI over SATCOM capable)
No	Yes	Yes	Yes	Williamsburg protocol V3	Future configuration with ATSU and SDU SBB – extended with the support of ACARS
Yes	No	No	Yes (legacy ACARS only)	Williamsburg protocol V1	SDU Classic Aero connected to an ATSU legacy
Yes	No	Yes	Yes	Williamsburg protocol ∀3	Future configuration with ATSU and SDU SBB – extended with the support of ACARS
Yes	Yes	No	Yes (ACARS only)	Williamsburg protocol V1 recommended – out of Iris Precursor scope	SDU SBB connected to an ATSU legacy (not ATN/OSI over SATCOM capable)
Yes	Yes	Yes	Yes	Williamsburg protocol V3	Future configuration with ATSU and SDU SBB – extended with the support of ACARS

Table 2: Services that can be used in same time

3.1.1.2 Functional Requirements

[REQ]				
Identifier	ATN_/	AGW-SID-0003		
Requirement	packet	The ATSU shall forward air-to-ground datagrams encapsulated within data packets (e.g.: CLNP packets or ISH PDUs) to the SDU for transmission to a ground ATN router via SBB service.		
Title				
Status	<valid< td=""><td>ated></td><td></td><td></td></valid<>	ated>		
Rationale	The ATN Aircraft Gateway (ATN-AGW) shall be implemented as a relay between the ATSU/CMU and an ATN Air/ground or Ground/Ground ATN Router via SBB.			
Category	<interf< td=""><td>ace></td><td></td><td></td></interf<>	ace>		
Validation Method	<expe< td=""><td>rt Group (Judgement A</td><td>nalysis)></td><td></td></expe<>	rt Group (Judgement A	nalysis)>	
Verification Method	<test></test>	•		
[REQ Trace]				
Relationship		Linked Element Type	Identifier	Compliance
<satisfies></satisfies>		<sdd requirement=""></sdd>	IRISP-ATNAGW-0010	<full></full>

founding members



Avenue de Cortenbergh 100 | B -1000 Bruxelles

www.sesarju.eu

Project Number 15.02.05
D04 - System Interface Requirements IRIS Precursor

<allocated to=""></allocated>	<functional block=""></functional>	Communication - A/G datalink	N/A

[REQ]

Identifier	ATN_A	GW-SID-0031			
Requirement	within	The SDU shall forward to the ATSU ground-to-air datagrams encapsulated within data packets (e.g.: CLNP packets or ISH PDUs) received from a ground ATN router via SBB service.			
Title					
Status	<valida< td=""><td colspan="4"><validated></validated></td></valida<>	<validated></validated>			
Rationale	The A	The ATN-AGW shall use the ATSU/CMU Interface function to pass packets to			
	the AT	the ATSU/CMU.			
Category	<interf< td=""><td colspan="4"><interface></interface></td></interf<>	<interface></interface>			
Validation Method	<expe< td=""><td colspan="4"><expert (judgement="" analysis)="" group=""></expert></td></expe<>	<expert (judgement="" analysis)="" group=""></expert>			
Verification Method	<test></test>	<test></test>			
[REQ Trace]					
Relationship		Linked Element Type	Identifier	Compliance	
<satisfies></satisfies>		<sdd requirement=""></sdd>	IRISP-ATNAGW-0020	<full></full>	
<allocated to=""> <functional block=""> Communication - A/G datalink N/A</functional></allocated>				N/A	

[REQ]					
Identifier	ATN_A	AGW-SID-0004			
Requirement	The S	DU shall deliver only v	alid data packets intended for the	e aircraft to ATSU.	
Title					
Status	<valid< td=""><td>ated></td><td></td><td></td></valid<>	ated>			
Rationale	The A	TSU only expects mes	sages intended for the aircraft.		
Category	<func< td=""><td colspan="4"><functional></functional></td></func<>	<functional></functional>			
Validation Method	<expe< td=""><td colspan="4"><expert (judgement="" analysis)="" group=""></expert></td></expe<>	<expert (judgement="" analysis)="" group=""></expert>			
Verification Method	ication Method <test></test>				
[REQ Trace]					
Relationship		Linked Element Type	Identifier	Compliance	
<satisfies></satisfies>					
<pre><allocated_to> <functional block=""> Communication - A/G datalink N/A</functional></allocated_to></pre>				N/A	

3.1.1.3 Performance Requirements

[REQ]	
Identifier	ATN AGW-SID-0005
Requirement	The SDU (resp. ATSU) shall transfer data with the length up to 1024 bytes to the ATSU (resp. to the SDU) over ARINC 429 in less than 250ms. This time is evaluated starting from the transmission of Start of Frame (SOF) to the transmission of End of Frame (EOF) of the FDU, including the 16-bit Cyclic Redundancy Check (CRC).
Title	
Status	<validated></validated>
Rationale	The Precursor System shall support the Data Link services listed in EUROCAE ED-228 / RTCA DO-350, "Data Communications Safety and Performance Requirements" with the associated performance requirements. Max serialization time for a 1024-bytes buffer (worst case) on an ARINC 429 high-speed bus (100Kbps) is roughly 130ms, response time is evaluated to 100ms
Category	<performance></performance>
Validation Method	<expert (judgement="" analysis)="" group=""></expert>

founding members



Avenue de Cortenbergh 100 | B -1000 Bruxelles

www.sesarju.eu

Edition 00.01.02

Verification Method <Review of Design>

[REQ Trace]			
Relationship	Linked Element Type	Identifier	Compliance
<satisfies></satisfies>	<srd requirement=""></srd>	PREC-CSY-0090	<partial></partial>
<allocated_to></allocated_to>	<functional block=""></functional>	Communication - A/G datalink	N/A

3.1.1.4 Security and Integrity Requirements

N/A (refer to §4 "Assumptions").

3.1.1.5 Physical requirements

[REQ]					
Identifier	ATN_A	GW-SID-0006			
Requirement			l and SDU shall use ARINC 429 high IFICATION 429 PART 1	-speed bus	
Title					
Status	<valida< td=""><td colspan="4"><validated></validated></td></valida<>	<validated></validated>			
Rationale	The SI	The SDU shall provide an ARINC 429 compliant interface to the ATSU/CMU.			
Category	<interf< td=""><td colspan="4"><interface></interface></td></interf<>	<interface></interface>			
Validation Method	<expe< td=""><td colspan="4"><expert (judgement="" analysis)="" group=""></expert></td></expe<>	<expert (judgement="" analysis)="" group=""></expert>			
Verification Method	<revie< td=""><td colspan="4"><review design="" of=""></review></td></revie<>	<review design="" of=""></review>			
[REQ Trace]					
Relationship		Linked Element Type	Identifier	Compliance	
<satisfies></satisfies>		<sdd requirement=""></sdd>	IRISP-SDU-0030	<full></full>	
<allocated_to></allocated_to>		<functional block=""></functional>	Communication - A/G datalink	N/A	

3.1.1.6 Data Transfer

[REQ]

Identifier	ATN AGW-SID-0007					
Requirement	The interface between ATSU and SDU shall use ARINC 429 BOP options as follows:					
•	OPTION	DESCRIPTION	DEFAULT			
	01	Half or Full duplex	Full			
	02	High or Low Speed Bus	High			
	O3	Automatic CTS When Ready	N/A			
	04	Accept Automatic CTS	N/A			
	05	SYS Priority to Resolve Conflict	N/A			
	06	Reserved				
	07	Reserved				
	08	Use of SOLO Word	Yes			
	09	Reserved				
	O10	Destination Code Required	N/A			
	011	Bit-Protocol Verification	Yes			
	012	Use Subsystem SAL from ALO word	No			
	O13	Use of information or Command Frames	Command Frame			
	014	Use of Pause Function	No			
	015	Generate 32bit CRC for information frame	N/A			
Title						
Status	<validated></validated>					
Rationale	The SDU shall provide an ARINC 429 compliant interface to the ATSU/CMU. Option O8 is set to default value ('Yes') despite the fact that no SOLO Word is defined, this value is kept for compatibility with VDL interface.					
Category	<interface></interface>	, , ,				

Category founding members

2

Avenue de Cortenbergh 100 | B -1000 Bruxelles

www.sesarju.eu

Validation Method	<expert (judgement="" analysis)="" group=""></expert>					
Verification	<review de<="" of="" td=""><td colspan="4"><review design="" of=""></review></td></review>	<review design="" of=""></review>				
Method		-				
[REQ Trace]	[REQ Trace]					
Relationship		Linked Element Type	Identifier	Compliance		
<satisfies></satisfies>		<sdd requirement=""></sdd>	IRISP-SDU-0030	<full></full>		
<allocated_t< td=""><td>0></td><td><functional block=""></functional></td><td>Communication - A/G datalink</td><td>N/A</td></allocated_t<>	0>	<functional block=""></functional>	Communication - A/G datalink	N/A		

[REQ]

Identifier	ATN_A	ATN_AGW-SID-0008			
Requirement		The interface between ATSU and SDU shall use ARINC 429 BOP timers defined in ARINC SPECIFICATION 429 PART 3 table 10-6.			
Title					
Status	<valida< td=""><td>ated></td><td></td><td></td></valida<>	ated>			
Rationale	The SI	The SDU shall provide an ARINC 429 compliant interface to the ATSU/CMU.			
Category	<interf< td=""><td colspan="4"><interface></interface></td></interf<>	<interface></interface>			
Validation Method	<expe< td=""><td colspan="4"><expert (judgement="" analysis)="" group=""></expert></td></expe<>	<expert (judgement="" analysis)="" group=""></expert>			
Verification Method	nod <review design="" of=""></review>				
[REQ Trace]					
Relationship		Linked Element Type	Identifier	Compliance	
<satisfies></satisfies>		<sdd requirement=""></sdd>	IRISP-SDU-0030	<full></full>	
<allocated_to></allocated_to>		<functional block=""></functional>	Communication - A/G datalink	N/A	

[REQ]

Identifier	ATN_A	ATN_AGW-SID-0009				
Requirement	The inf	The interface between ATSU and SDU shall use ARINC 429 BOP as follows: - Destination code: ATSU=M, SDU=S				
	-					
	-	General Format Identi	fier (GFI): 5 (ATN SATCOM Format)			
Title						
Status	<valida< td=""><td>ated></td><td></td><td></td></valida<>	ated>				
Rationale	Genera	al Format Identifier (GF	l) : already defined values (4=8208 pa	ckets and		
	14(0xE	E)=Data-2 Enveloped m	essage) cannot be reused. Proposal t	o use value		
		5 ('Reserved') not yet defined in ARINC 429 Table 11-6A of Attachment 11.				
	The SDU shall provide an ARINC 429 compliant interface to the ATSU/CMU.					
Category	<interf< td=""><td colspan="4"><interface></interface></td></interf<>	<interface></interface>				
Validation Method	<expe< td=""><td colspan="4"><expert (judgement="" analysis)="" group=""></expert></td></expe<>	<expert (judgement="" analysis)="" group=""></expert>				
Verification Method	<review design="" of=""></review>					
[REQ Trace]	•	-				
Relationship		Linked Element Type	Identifier	Compliance		
<satisfies></satisfies>		<sdd requirement=""></sdd>	IRISP-SDU-0030	<full></full>		
<allocated_to></allocated_to>		<functional block=""></functional>	Communication - A/G datalink	N/A		

[REQ]	
Identifier	ATN_AGW-SID-0010
Requirement	The SDU shall use the label 304 (ATSU SAL) during ARINC 429 Williamsburg exchanges with ATSU.
Title	
Status	<validated></validated>
Rationale	The SDU shall provide an ARINC 429 compliant interface to the ATSU/CMU.
Category	<interface></interface>
Validation Method	<expert (judgement="" analysis)="" group=""></expert>
Verification Method	<review design="" of=""></review>

[REQ Trace]

founding members



Avenue de Cortenbergh 100 | B -1000 Bruxelles

www.sesarju.eu

Edition 00.01.02

Relationship	Linked Element Type	Identifier	Compliance
<satisfies></satisfies>	<sdd requirement=""></sdd>	IRISP-SDU-0030	<full></full>
<allocated_to></allocated_to>	<functional block=""></functional>	Communication - A/G datalink	N/A

founding members



Avenue de Cortenbergh 100 | B -1000 Bruxelles www.sesarju.eu

25 of 45

[REQ]

Identifier	ATN_A	GW-SID-0011			
Requirement		The ATSU shall use the label 307 (SDU SAL) during ARINC 429 Williamsburg exchanges with SDU.			
Title		<u> </u>			
Status	<valid< td=""><td>ated></td><td></td><td></td></valid<>	ated>			
Rationale	The SI	The SDU shall provide an ARINC 429 compliant interface to the ATSU/CMU.			
Category	<interf< td=""><td colspan="4"><interface></interface></td></interf<>	<interface></interface>			
Validation Method	<expe< td=""><td>rt Group (Judgement /</td><td>Analysis)></td><td></td></expe<>	rt Group (Judgement /	Analysis)>		
Verification Method	<revie< td=""><td>ew of Design></td><td></td><td></td></revie<>	ew of Design>			
[REQ Trace]					
Relationship		Linked Element Type	Identifier	Compliance	
<satisfies></satisfies>		<sdd requirement=""></sdd>	IRISP-SDU-0030	<full></full>	
<allocated_to></allocated_to>		<functional block=""></functional>	Communication - A/G datalink	N/A	

3.1.1.7 Transactions

N/A.

3.1.1.8 Service Interface Requirements

1	R	F	റ	1
	11		Š	1

[REQ]					
Identifier	ATN A	ATN AGW-SID-0035			
Requirement	The A	e ATSU and SDU shall encapsulate datagrams by adding a header within			
	the AR	INC 429 BOP frames			
Title					
Status	<valid< td=""><td colspan="3"><validated></validated></td></valid<>	<validated></validated>			
Rationale	This header is provisioned to support future flow-control, QoS, that may				
	needed in the future. This header is added (resp. removed) by the SDU before				
	transm	transmission to the ATSU (resp. ground network).			
Category	<functional></functional>				
Validation Method	<expert (judgement="" analysis)="" group=""></expert>				
Verification Method	<review design="" of=""></review>				
[REQ Trace]					
Relationship		Linked Element Type	Identifier	Compliance	
<satisfies></satisfies>					
<allocated to=""></allocated>		<functional block=""></functional>	Communication - A/G datalink	N/A	

[]

[אבע]				
Identifier	ATN_AGW-SID-0036			
Requirement	he header exchanged between ATSU and SDU shall be as follows:			
	One single byte			
	 3 first MSB (most significant bits): Protocol Id, set to 5 			
	5 last LSB (least significant bits): Version, set to 0			
Title				
Status	<validated></validated>			
Rationale	Only a provisional header is defined in the scope of SESAR P15.2.5.			
Category	<interface></interface>			
Validation Method	<expert (judgement="" analysis)="" group=""></expert>			
Verification Method	<review design="" of=""></review>			
[REQ Trace]				
Relationship	Linked Element Type Identifier Compliance			
<satisfies></satisfies>				
founding members				



Avenue de Cortenbergh 100 | B -1000 Bruxelles www.sesarju.eu

3.1.2 Interface "SATCOM Subnetwork management" ATSU-SDU Requirements

3.1.2.1 Operations

The following "ATN join" sequence diagrams are presented below:

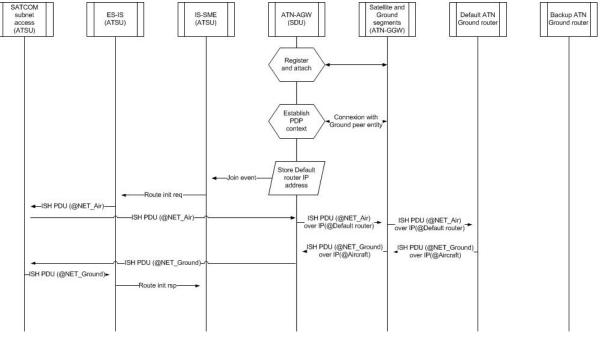


Figure 5: "ATN join" sequence diagram (with default AGR)

founding members



Avenue de Cortenbergh 100 | B -1000 Bruxelles

www.sesarju.eu

Edition 00.01.02

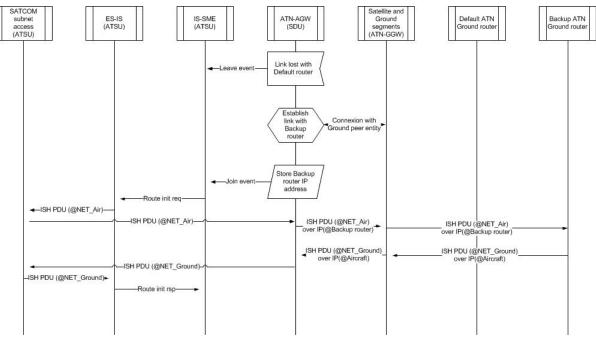


Figure 6: "ATN leave/join" sequence diagram (handover to backup AGR)

3.1.2.2 Functional Requirements

[REQ]						
Identifier	ATN_A	ATN AGW-SID-0012				
Requirement	The SI	The SDU shall issue a "join event" to the ATSU to indicate the availability of a				
		unication path over SA		,		
Title		I				
Status	<valida< td=""><td>ated></td><td></td><td></td></valida<>	ated>				
Rationale	 When the ATN-AGW is notified by the PDP Context Management function that it has established a PDP Context for ATS use, it shall a) perform a DNS lookup to determine the IP Address(es) of the ATN-GGW by looking up the Domain Name: atn.iris.inmarsat.com b) and then send an ATN Service Join Event to the ATSU/CMU. The ATSU/CMU shall use the IRISP-ACI-0020 Join Event (ATN) and the IRISP-ACI-0020 Leave Event (ATN) to determine when to start the ATN Route Initiation Procedure over SATCOM and when the SATCOM link is no longer available, respectively. 					
Category	<func< td=""><td colspan="4"><functional></functional></td></func<>	<functional></functional>				
Validation Method	<expe< td=""><td colspan="4"><expert (judgement="" analysis)="" group=""></expert></td></expe<>	<expert (judgement="" analysis)="" group=""></expert>				
Verification Method	<test></test>	<test></test>				
[REQ Trace]						
Relationship		Linked Element Type	Identifier	Compliance		
<satisfies></satisfies>		<sdd requirement=""></sdd>	IRISP-ATNAGW-0060	<full></full>		
<satisfies></satisfies>		<sdd requirement=""></sdd>	IRISP-CMU-0070	<full></full>		
<allocated to=""></allocated>		<functional block=""></functional>	Communication - A/G datalink	N/A		

[REQ]

Identifier	ATN_AGW-SID-0013
Requirement	The SDU shall issue a "leave event" to the ATSU to indicate that a previously
	available communication path over SATCOM is no longer available.

founding members



Avenue de Cortenbergh 100 | B -1000 Bruxelles

www.sesarju.eu

28 of 45

Title					
Status	<valida< td=""><td>ated></td><td></td><td></td></valida<>	ated>			
Rationale	irretrie The A IRISP- Initiatio	When the ATN-AGW is notified that the current PDP Context has been irretrievably lost, it shall send an ATN Service Leave Event to the ATSU/CMU. The ATSU/CMU shall use the IRISP-ACI-0020 Join Event (ATN) and the IRISP-ACI-0020 Leave Event (ATN) to determine when to start the ATN Route Initiation Procedure over SATCOM and when the SATCOM link is no longer available, respectively.			
Category <functional></functional>					
Validation Method <expert (judgement="" analysis)="" group=""></expert>					
Verification Method <test></test>					
[REQ Trace]	[REQ Trace]				
Relationship		Linked Element Type	Identifier	Compliance	
<satisfies></satisfies>		<sdd requirement=""></sdd>	IRISP-ATNAGW-0100	<full></full>	
<satisfies></satisfies>		<sdd requirement=""></sdd>	IRISP-CMU-0070	<full></full>	
<allocated_to></allocated_to>		<functional block=""></functional>	Communication - A/G datalink	N/A	

founding members



Avenue de Cortenbergh 100 | B -1000 Bruxelles

www.sesarju.eu

29 of 45

[REQ]						
Identifier	ATN_A	ATN_AGW-SID-0027				
Requirement	RAN/C ATSU. Note : a	Core Network failovers	sparently all satellite/GES hando without the need to issue a "har nd Router (AGR) is covered by a	ndoff event" to the		
Title	Sequei	ice as defined above.				
Status	<valida< td=""><td colspan="5">Validated></td></valida<>	Validated>				
Rationale	VHF d station by the a chan join ev air-gro But, wh access require	Handoff is implemented by some ISO/IEC 8208 subnetworks, for example, the VHF digital link (VDL), when an aircraft moves out of the coverage of a ground station it is currently using and into the coverage of another – typically operated by the same service provider. When the change of ground station also requires a change of ATN air-ground router then the subnetwork may simply generate a oin event for the new air-ground router, followed by a leave event for the old air-ground router. In that case, reconnection of ATN upper layers is necessary. But, when the air-ground router accessed through the old ground station is also accessible through the new ground station then a different procedure is required if the full overhead of route initiation is to be avoided.				
Category	<func< td=""><td>tional></td><td></td><td></td></func<>	tional>				
Validation Method	<expe< td=""><td>rt Group (Judgement</td><td>Analysis)></td><td></td></expe<>	rt Group (Judgement	Analysis)>			
Verification Method	<test></test>	>				
[REQ Trace]						
Relationship		Linked Element Type	Identifier	Compliance		
<satisfies></satisfies>						
<allocated to=""></allocated>		<functional block=""></functional>	Communication - A/G datalink	N/A		

3.1.2.3 Performance Requirements

[REQ]						
Identifier	ATN A	ATN AGW-SID-0028				
Requirement		ailability of a communi	equent "join/leave events" and rep ication path over SATCOM not mo			
Title						
Status	<in pro<="" td=""><td colspan="4"><in progress=""></in></td></in>	<in progress=""></in>				
Rationale	To prevent highly dynamic changes to router state, timers are implemented in subnetwork itself to suppress overly-frequent JOIN/LEAVE events. Spotbeam handover is about 1sec, by analogy with VDL2 filtering implemented in ATSU the value of 10sec is proposed. Spotbeam handovers will not cause a change in Join/Leave status (unless it fails, as data is preserved across the handover).					
Category	<performance></performance>					
Validation Method	<live< td=""><td colspan="4"><live trial=""></live></td></live<>	<live trial=""></live>				
Verification Method	<test></test>					
[REQ Trace]						
Relationship		Linked Element Type	Identifier	Compliance		
<satisfies></satisfies>						
<allocated to=""></allocated>		<functional block=""></functional>	Communication - A/G datalink	N/A		

Note: Potential need for a customisation parameter in the SDU ORT to define this threshold will be discussed in SDU system requirements document

founding members



Avenue de Cortenbergh 100 | B -1000 Bruxelles

www.sesarju.eu

3.1.2.4 Security and Integrity Requirements

N/A (refer to §4 "Assumptions").

3.1.2.5 Physical requirements

Refer to 3.1.1.5 "Physical requirements"

3.1.2.6 Data Transfer

[REQ] Identifier ATN AGW-SID-0029 The SDU shall transmit ARINC 429 Label 271: Join/Leave Message as follows: Requirement DEFINITION BIT COMMENTS Label 271 1-8 9-16 GES ID 17-22 Satellite ID 23-25 Aero service type Aero service type currently being provided : 000: Aero-L 001: Aero-I 010: Aero-H Aero-H+ 011: 100: SwiftBroadband (regardless of Class/antenna type) 101-111: Reserved for future use 26-28 Connectivity status Not defined yet in ARINC 741 Data Link via MU/CMU Not Available 29 (identical to Label 270 Bit 11) 30-31 Sign Status Matrix Normal 00 h 32 Parity (odd) Title Status <Validated> Label 271 is defined in ARINC 741 as "SDU to ACARS MU/CMU Join/Leave Rationale Message". This label can be used also for ATN Join/Leave, bits 26-28 currently defined as spares can provide connectivity status based on SDU capability and subnetwork availability. <Interface> Category <Expert Group (Judgement Analysis)> Validation Method Verification Method <Review of Design> [REQ Trace] Relationship Linked Element Type Identifier Compliance <SATISFIES> <ALLOCATED TO> <Functional block> Communication - A/G datalink N/A

[REQ]						
Identifier	ATN_AGW-SID-0032					
Requirement	The SDU shall transmit ARINC 429 Label 271 once per second.					
Title		· · · · ·				
Status	<validated></validated>					
Rationale	As per ARINC 741 §4.7.3 Link Layer – Broadcast: "The SDU and the ACARS MU/CMU should monitor each other's status by exchanging Label 27x status words (as defined in the subsection which follow) once per second".					
Category	<interface></interface>					
Validation Method	<expert (judgement="" analys<="" group="" td=""><td>is)></td></expert>	is)>				
Verification Method	<review design="" of=""></review>					
[REQ Trace]						
Relationship	Linked Element Type Ider	ntifier Compliance				
for up diana an employees						

founding members

Avenue de Corte www.sesarju.eu

Avenue de Cortenbergh 100 | B -1000 Bruxelles

31 of 45

<satisfies></satisfies>			
<allocated to=""></allocated>	<functional block=""></functional>	Communication - A/G datalink	N/A

3.1.2.7 Transactions

N/A.

3.1.2.8 Service Interface Requirements

[REQ]

[KEQ]						
Identifier	ATN_A	ATN_AGW-SID-0030				
Requirement	The SI	DU shall transmit ARI	NC 429 Label 271 as follows:			
	ACARS legacy (Aero-H+ or equiv	valent) is				
	•	bit 27: set to 1 when	ACARS SB-S (SBB or equivalent) is AVAILABLE		
	•	bit 28: set to 1 when	ATN/OSI SB-S (SBB or equivaler	nt) is AVAILABLE		
Title						
Status	<valid< td=""><td colspan="4"><validated></validated></td></valid<>	<validated></validated>				
Rationale	ACAR	To support configurations identified in table 2 the ATSU needs to know if ACARS or ATN/OSI are available. See below.				
Category	<intero< td=""><td>perability></td><td></td><td></td></intero<>	perability>				
Validation Method	<expe< td=""><td>rt Group (Judgement</td><td>Analysis)></td><td></td></expe<>	rt Group (Judgement	Analysis)>			
Verification Method	<test></test>					
[REQ Trace]						
Relationship		Linked Element Type	Identifier	Compliance		
<satisfies></satisfies>						
<allocated to=""></allocated>		<functional block=""></functional>	Communication - A/G datalink	N/A		

Considering the possible cases identified in table 2 the potential SDU configurations are evaluated, detailed requirements will be provided in both ATSU and SDU system requirements documents:

Configuration #1: SDU only capable of ACARS over Classic aero

This configuration is related to the legacy SATCOM systems already installed.

- The SDU provides a Williamsburg protocol V1 interface compliant with the ARINC 741 legacy definition,
- The ATSU doesn't make use of Label 271.

Configuration #2: SDU capable of ACARS over Classic aero and over SBB (AGGW)

This configuration is related to future SATCOM systems that provide only ACARS services, use of Williamsburg protocol V1 interface is recommended to ensure upward compatibility.

- The SDU provides a Williamsburg protocol V1 interface, use of label 271 is optional but the SDU can only set bit 26 or 27 depending on connectivity status (bit 28 must be set to 0),
- Potential need for a customisation parameter in the SDU ORT to define priority between ACARS over Classic aero and over SBB will be discussed in SDU system requirements document.

founding members



Avenue de Cortenbergh 100 | B -1000 Bruxelles www.sesarju.eu

32 of 45

Configuration #3: SDU with full capability

This configuration is related to future SATCOM systems that provide full ACARS and ATN/OSI services.

- The SDU provides a Williamsburg protocol V3 interface, use of label 271 is mandatory, the SDU sets bit 26 to 28 depending on connectivity status, the ATSU selects the subnetwork to be used based on its own capability and routing policy (ATN in a FANS B environment, ...), use of those bits will be discussed in ATSU system requirements document,
- As the SDU provides only connectivity status to the ATSU, all bits 26 to 28 in label 271 can be set at a given time, see table below. When the SDU is failed it will reset the corresponding bits in label 271, this will be discussed in SDU system requirements document.

ACARS over Classic aero (bit 26)	ACARS over SBB (AGGW) (bit 27)	ATN over SBB (bit 28)	Connectivity status	Typical configuration/case
0	0	0	No service	SATCOM not logged-on
0	0	1	ATN only	Iris Presursor typical configuration with ATSU and SDU SBB
0	1	0	ACARS over SBB only	SATCOM connected to SBB only, no ATN available on ground, no Classic Aero available
0	1	1	ATN and ACARS over SBB	SATCOM connected to SBB only, no Classic Aero available
1	0	0	Legacy ACARS only	SATCOM connected to Classic Aero (e.g. I-3 satellite) – legacy configuration
1	0	1	ATN and Legacy ACARS	SATCOM connected to SBB, no ACARS available on ground, Classic Aero available Fallback when ACARS over SBB is unavailable
1	1	0	ACARS only (over SBB and Legacy)	SATCOM connected to SBB, no ATN available on ground, Classic Aero available ACARS datalink messages will be exchanged using the SDU preferred subnetwork
1	1	1	ATN and ACARS (over SBB and Legacy)	Full service ACARS datalink messages will be exchanged using the SDU preferred subnetwork

Table 3: Label 271 bit 26 to 28 (connectivity status)

founding members



Avenue de Cortenbergh 100 | B -1000 Bruxelles

www.sesarju.eu

Configuration #4: SDU capable of ATN over SBB (ATN-AGW)

This configuration is related to the P15.2.5 Iris Precursor SATCOM system.

- The SDU provides a Williamsburg protocol V3 interface, use of label 271 is mandatory, the SDU sets bit 28 depending on connectivity status (JOIN/LEAVE event),
- Label 271 bit 26 to 27 will remain set to 0 if no ACARS connectivity is offered.

The figure below illustrates typical Williamsburg protocol session establishment between ATSU and SDU:

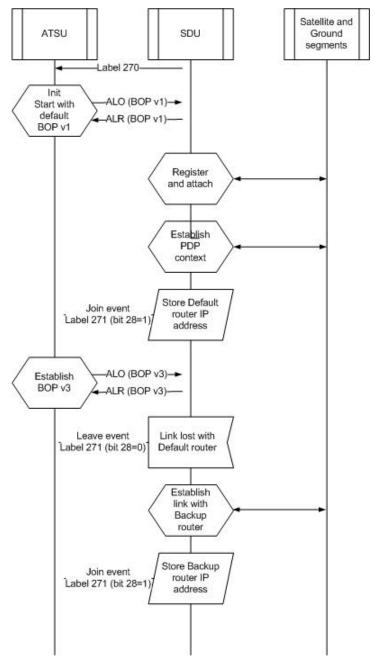


Figure 7: Typical "P15.2.5 Iris Precursor" sequence diagram (Williamsburg protocol)

founding members



34 of 45

3.1.3 Interface "SATCOM status" ATSU-SDU Requirements

3.1.3.1 Operations

[REQ]

Identifier	ATN_A	ATN_AGW-SID-0014				
Requirement		The ATSU shall monitor cyclically ARINC 429 "Label 270: Status" transmitted by the SDU.				
Title						
Status	<valida< td=""><td>ated></td><td></td><td></td></valida<>	ated>				
Rationale	betwee checki As per	The ATSU monitors the SDU bus in order to determine if the transmission between the SDU and the ATSU is working or not. This monitoring consists in checking the update of a periodically transmitted ARINC 429 label. As per ARINC 741 (4.7.3 Link Layer - Broadcast) Label 27x status words exchanged once per second.				
Category	<operation -="" coper<="" coperation="" td=""><td colspan="4"><operational></operational></td></operation>	<operational></operational>				
Validation Method	<expe< td=""><td colspan="4"><expert (judgement="" analysis)="" group=""></expert></td></expe<>	<expert (judgement="" analysis)="" group=""></expert>				
Verification Method	<review design="" of=""></review>					
[REQ Trace]						
Relationship		Linked Element Type	Identifier	Compliance		
<satisfies></satisfies>						
<allocated_to></allocated_to>		<functional block=""></functional>	Communication - A/G datalink	N/A		

[REQ]

ATN_A	ATN_AGW-SID-0015				
	The SDU shall monitor cyclically ARINC 429 "Label 270: Status" transmitted by				
the AT	SU.				
<valida< td=""><td>ated></td><td></td><td></td></valida<>	ated>				
The SI	OU monitors the ATSL	J bus in order to determine if the trar	nsmission		
betwee	en the ATSU and the S	SDU is working or not. This monitorir	ng consists in		
			us words		
exchar	exchanged once per second.				
<opera< td=""><td colspan="4"><operational></operational></td></opera<>	<operational></operational>				
<expe< td=""><td>rt Group (Judgement /</td><td>Analysis)></td><td></td></expe<>	rt Group (Judgement /	Analysis)>			
<review design="" of=""></review>					
Q Trace]					
	Linked Element Type	Identifier	Compliance		
	<functional block=""></functional>	Communication - A/G datalink	N/A		
	The SI the AT <valida The SI betwee checkii As per exchar <opera <expe< td=""><td>The SDU shall monitor cyclic the ATSU. Validated> The SDU monitors the ATSU between the ATSU and the S checking the update of a per As per ARINC 741 (4.7.3 Lin exchanged once per second <operational> <expert (judgement="" a<br="" group=""><review design="" of=""></review></expert></operational></td><td>The SDU shall monitor cyclically ARINC 429 "Label 270: Status" the ATSU. <validated> The SDU monitors the ATSU bus in order to determine if the tran between the ATSU and the SDU is working or not. This monitorin checking the update of a periodically transmitted ARINC 429 labor As per ARINC 741 (4.7.3 Link Layer - Broadcast) Label 27x statuexchanged once per second. <operational> <expert (judgement="" analysis)="" group=""> <review design="" of=""></review></expert></operational></validated></td></expe<></opera </valida 	The SDU shall monitor cyclic the ATSU. Validated> The SDU monitors the ATSU between the ATSU and the S checking the update of a per As per ARINC 741 (4.7.3 Lin exchanged once per second <operational> <expert (judgement="" a<br="" group=""><review design="" of=""></review></expert></operational>	The SDU shall monitor cyclically ARINC 429 "Label 270: Status" the ATSU. <validated> The SDU monitors the ATSU bus in order to determine if the tran between the ATSU and the SDU is working or not. This monitorin checking the update of a periodically transmitted ARINC 429 labor As per ARINC 741 (4.7.3 Link Layer - Broadcast) Label 27x statuexchanged once per second. <operational> <expert (judgement="" analysis)="" group=""> <review design="" of=""></review></expert></operational></validated>		

founding members



Avenue de Cortenbergh 100 | B -1000 Bruxelles

www.sesarju.eu

3.1.3.2 Functional Requirements

[REQ]						
Identifier	ATN_A	ATN AGW-SID-0016				
Requirement	ATSU	shall transmit ARINC	429 "Label 377: Equipment ID".			
Title						
Status	<valid< td=""><td>ated></td><td></td><td></td></valid<>	ated>				
Rationale	The A	The ATSU shall provide an ARINC 429 compliant interface to the SDU.				
Category	<interf< td=""><td colspan="4"><interface></interface></td></interf<>	<interface></interface>				
Validation Method	<expe< td=""><td colspan="4"><expert (judgement="" analysis)="" group=""></expert></td></expe<>	<expert (judgement="" analysis)="" group=""></expert>				
Verification Method	<revie< td=""><td>ew of Design></td><td></td><td></td></revie<>	ew of Design>				
[REQ Trace]						
Relationship	Linked Element Type Identifier Complia					
<satisfies> <sdd requirement=""> IRISP-SDU-0030 <full< td=""><td><full></full></td></full<></sdd></satisfies>				<full></full>		
<allocated to=""></allocated>						

[REQ]

Identifier	ATN_AGW-SID-0017				
Requirement	Both ATSU and SDU shall transmit ARINC 429 "Label 172: Subsystem Identifier".				
Title					
Status	<validated< td=""><td>d></td><td></td><td></td></validated<>	d>			
Rationale	The SDU shall provide an ARINC 429 compliant interface to the ATSU/CMU. As per ARINC 741 Part 1 Attachment 2 label 172 is transmitted at a nominal rate of 1 Hz.				
Category	<interface< td=""><td colspan="4"><interface></interface></td></interface<>	<interface></interface>			
Validation Method	<expert g<="" td=""><td>roup (Judgement A</td><td>nalysis)></td><td></td></expert>	roup (Judgement A	nalysis)>		
Verification Method	<review design="" of=""></review>				
[REQ Trace]					
Relationship	ship Linked Element Type Identifier			Compliance	
<satisfies></satisfies>	<sdd requirement=""> IRISP-SDU-0030 <full></full></sdd>				
<allocated to=""></allocated>					
<allocated to=""></allocated>	<f< td=""><td>unctional block></td><td>Communication - A/G datalink</td><td>N/A</td></f<>	unctional block>	Communication - A/G datalink	N/A	

[REQ]

Identifier	ATN_A	ATN_AGW-SID-0018				
Requirement	Both A	TSU and SDU shall tr	ansmit ARINC 429 "Label 270: Sta	atus".		
Title						
Status	<valid< td=""><td>ated></td><td></td><td></td></valid<>	ated>				
Rationale	As per	The SDU shall provide an ARINC 429 compliant interface to the ATSU/CMU. As per ARINC 741 (4.7.3 Link Layer - Broadcast) Label 27x status words exchanged once per second.				
Category	<interf< td=""><td colspan="4"><interface></interface></td></interf<>	<interface></interface>				
Validation Method	<expe< td=""><td colspan="5"><expert (judgement="" analysis)="" group=""></expert></td></expe<>	<expert (judgement="" analysis)="" group=""></expert>				
Verification Method	<test></test>	<test></test>				
[REQ Trace]						
Relationship		Linked Element Type	Identifier	Compliance		
<satisfies></satisfies>		<sdd requirement=""></sdd>	IRISP-SDU-0030	<full></full>		
<allocated_to></allocated_to>		<functional block=""></functional>	Communication - A/G datalink	N/A		

3.1.3.3 Performance Requirements

N/A.

founding members

े 🐔

Avenue de Cortenbergh 100 | B -1000 Bruxelles

www.sesarju.eu

36 of 45

3.1.3.4 Security and Integrity Requirements

N/A (refer to §4 "Assumptions").

3.1.3.5 Physical requirements

Refer to 3.1.1.5 "Physical requirements"

3.1.3.6 Data Transfer

[REQ] Identifier ATN AGW-SID-0019 The SDU shall transmit ARINC 429 Label 270: SDU Status as follows: Requirement DEFINITION віт COMMENTS 1-8 Label 270 (octal) 9-10 SDU1 = 01 SDI 11 Data Link via ATSU Not Available 1 = Not available; 0 = Available 12 ATSU #1 Inactive 1 = Inactive 13 SATCOM Voice Unavailable 1= unavailable 14 SELCAL 15 Message Alert with Chime 1 = Alert 16 Message Alert without Chime 1 = Alert 17 SATCOM Not Logged-On 1 = Not Logged On 18 SATCOM Master/Slave 0 = Master 19 ATSU #2 Inactive 1 = Inactive 20 SATCOM Cockpit Fault 1 = no cockpit voice and no data com transmissions are possible 21 SATCOM Cockpit Voice Fault 22 SATCOM Voice Call 1 23 SATCOM Voice Call 2 24 SATCOM Voice Alert 1 25 SATCOM Voice Alert 2 26 SATCOM Cockpit Voice Communication 1 27 SATCOM Cockpit Voice Communication 2 28 SATCOM LGA Subsystem Failure SATCOM Data 29 30-31 SSM 32 Parity (odd) Title Status <Validated> The SDU shall provide an ARINC 429 compliant interface to the ATSU/CMU. Rationale Standard Label 270 definition is provided in ARINC 741 Part 2 (4.7.3.1 SDU to ACARS MU/CMU Status Word) Category <Interface>

<Expert Group (Judgement Analysis)> Validation Method Verification <Test> Method [REQ Trace] Relationship Linked Element Type Identifier Compliance <SDD Requirement> <SATISFIES> IRISP-SDU-0030 <Full> <ALLOCATED TO> <Functional block> Communication - A/G datalink N/A

founding members



Avenue de Cortenbergh 100 | B -1000 Bruxelles

www.sesarju.eu

[REQ]							
Identifier	ATN AGW-	-SID-0020					
Requirement		shall transmit ARINC 429 Lat	bel 270: ATSU Status as follows:				
ļ	віт с	DEFINITION	COMMENTS				
ļ		Label 270 (octal)					
ļ		SDI	ATSU1 = 01				
ļ	11 5	Spare	1				
	12 A	ATSU No comm	1 = All ACARS (VHF, HF and SATCOM) Li	inks unavailable			
	13 \	VDR3 Voice	1 = Voice mode				
ļ	14 \	VDR3 data mode failed	1 = No data comm with VDR3				
ļ	15 5	Spare					
ļ	16 A	ATSU1 failed	1 = Failed				
ļ	17 5	SAT and HF ACARS Data link status	1 = Satcom and HF ACARS Links unavaila	able			
ļ	18 \	VDR3 ACARS Data link status	1 = Link unavailable				
ļ	19 N	Mode S	1 = Link unavailable - Always set to 1				
ļ	20 A	ATSU Active/Standby	1 = Active (shall be set to 1)				
ļ	21 5	SATCOM Data failed	1 = Failed	1 = Failed			
ļ	22-23 N	Not used					
ļ	24 H	HFDL link available	1 = Available				
ļ	25 E	Datalink init fault	1 = Fault				
ļ	26 0	CMC BITE data report program bit	1 = Active (default value)				
		CMC/CFDIU ECAM Warning report program bit	t 0 = Not Active (default value)				
		CMC/CFDIU Failure report program bit	0 = Not Active (default value)				
		CMC/CFDIU Post Flight report program bit	1 = Active (default value)				
!	30-31 5	SSM					
ļ	32 F	Parity (odd)					
Title							
Status	<validated></validated>						
Rationale			compliant interface to the SDU.				
Category	<interface></interface>						
Validation Method	<expert gro<="" td=""><td colspan="6"><expert (judgement="" analysis)="" group=""></expert></td></expert>	<expert (judgement="" analysis)="" group=""></expert>					
Verification Method	<test></test>	<test></test>					
[REQ Trace]							
Relationship			dentifier	Compliance			
<satisfies> <allocated_t(< td=""><td>·<u> </u></td><td></td><td>RISP-SDU-0030 Communication - A/G datalink</td><td><full> N/A</full></td></allocated_t(<></satisfies>	· <u> </u>		RISP-SDU-0030 Communication - A/G datalink	<full> N/A</full>			
VALLOCATED_I	5/						

founding members

ं 🖉

Avenue de Cortenbergh 100 | B -1000 Bruxelles

www.sesarju.eu

[REQ]

	ATN AGW-S	ND-0021					
Requirement		The ATSU shall transmit ARINC 429 Label 377: Equipment ID as follows:					
	BIT	DEFIN		COMMENTS			
	1-8	Labe	377				
	9-10	SDI	01				
	11-22	Equipme	nt Code	200 _h			
	23-29	Pa	d	Zero			
	30-31	Sign State	us Matrix	Normal 00 h			
	32 Parity (odd)						
Title							
Status	<validated></validated>						
Rationale	The ATSU sh	nall provide an AF	RINC 429 compliant	interface to the SI	DU.		
Category	<interface></interface>						
Validation Method	<expert grou<="" td=""><td>ıp (Judgement Ar</td><td>alysis)></td><td></td><td></td></expert>	ıp (Judgement Ar	alysis)>				
Verification Method	<review design="" of=""></review>						
[REQ Trace]	•						
Relationship	Linked	Element Type	Identifier		Compliance		
<satisfies></satisfies>		Requirement>	IRISP-SDU-0030		<full></full>		
<allocated to=""></allocated>	<func< td=""><td>tional block></td><td>Communication - A/G</td><td>datalink</td><td></td></func<>	tional block>	Communication - A/G	datalink			

	_	\sim	п.
 ~	-	()	
 •	_	9	

Identifier	ATN_AGW-SID-0022					
Requirement	The ATSU and the SDU shall both transmit ARINC 429 Label 172: Subsystem identifier as follows:					
		ATSU		SDU		
	BIT	DEFINITION		DEFINITION		
	1-8	1-8 Label 172 Label 172				
	<mark>9-16</mark>	ATSU SAL (304)		SDU SAL (307)		
	<mark>17-29</mark>	Spare Spare				
	<u>30-31</u>	Sign Status Matrix	Sign Status Matrix Sign Status Matrix			
	32	Parity (odd)	Parity (odd) Parity (odd)			
Title						
Status	<validat< td=""><td>ed></td><td></td><td></td><td></td></validat<>	ed>				
Rationale	The SDU	J shall provide an ARI	NC 429 compli	ant interface to the AT	SU/CMU.	
Category	<interfac< td=""><td>ce></td><td></td><td></td><td></td></interfac<>	ce>				
Validation Method	<expert< td=""><td>Group (Judgement Ar</td><td>nalysis)></td><td></td><td></td></expert<>	Group (Judgement Ar	nalysis)>			
Verification Method	<review< td=""><td>/ of Design></td><td></td><td></td><td></td></review<>	/ of Design>				
[REQ Trace]						
Relationship		Linked Element Type	Identifier		Compliance	
<satisfies></satisfies>		<sdd requirement=""></sdd>	IRISP-SDU-0030		<full></full>	
<allocated to=""></allocated>	<	<functional block=""></functional>	Communication	- A/G datalink	N/A	

founding members



Avenue de Cortenbergh 100 | B -1000 Bruxelles

www.sesarju.eu

Identifier	ATN_AGW-SID-0033				
Requirement	The SI	The SDU shall transmit ARINC 429 Labels 270 and 172 once per second.			
Title					
Status	<valid< td=""><td>ated></td><td></td><td></td></valid<>	ated>			
Rationale	As per ARINC 741 §4.7.3 Link Layer – Broadcast: "The SDU and the ACARS MU/CMU should monitor each other's status by exchanging Label 27x status words (as defined in the subsection which follow) once per second". Label 377 doesn't need to be transmitted by the SDU as not used by ATSU.				
Category	<interf< td=""><td colspan="4"><interface></interface></td></interf<>	<interface></interface>			
Validation Method	<expe< td=""><td colspan="4"><expert (judgement="" analysis)="" group=""></expert></td></expe<>	<expert (judgement="" analysis)="" group=""></expert>			
Verification Method	<review design="" of=""></review>				
[REQ Trace]					
Relationship	Relationship		Identifier	Compliance	
<satisfies></satisfies>					
<allocated to=""></allocated>	ALLOCATED TO> <- Functional block> Communication - A/G datalink N/A				

[REQ]

Identifier	ATN_AGW-SID-0034					
Requirement	The A	The ATSU shall transmit ARINC 429 Label 270, 172 and 377 with the following				
	update	rate:		_		
	•	Label 270: 600ms,				
	•	Label 172: 1sec,				
	•	Label 377: 500ms.				
Title						
Status	<valida< td=""><td colspan="5"><validated></validated></td></valida<>	<validated></validated>				
Rationale	As per ATSU-SDU legacy interface defined for ACARS services.					
Category	<interf< td=""><td colspan="4"><interface></interface></td></interf<>	<interface></interface>				
Validation Method	<expe< td=""><td colspan="4"><expert (judgement="" analysis)="" group=""></expert></td></expe<>	<expert (judgement="" analysis)="" group=""></expert>				
Verification Method	<review design="" of=""></review>					
[REQ Trace]						
Relationship		Linked Element Type	Identifier	Compliance		
<satisfies></satisfies>						
<allocated_to> <functional block=""> Communication - A/G datalink N/A</functional></allocated_to>				N/A		

3.1.3.7 Transactions

N/A.

founding members



Avenue de Cortenbergh 100 | B -1000 Bruxelles

www.sesarju.eu

3.1.3.8 Service Interface Requirements

[REQ]					
Identifier	ATN_AGW-SID-0023				
Requirement	The SI	DU shall transmit ARIN	C 429 Label 270 as follows:		
	•	bit 20 SATCOM Cock	pit Fault set to 1 when SATCOM is	INOP	
	•	bit 11 Data link via A	SU set to 1 when NOT AVAILABLE	E	
	•	bit 17 SDU is not logo	ged-on set to 1 when NOT LOGGED	D-ON	
	•	bit 18 SDU master/sla	ave set to 0 when SATCOM is MAS	TER	
Title					
Status	<validated></validated>				
Rationale	Bit 20 is used by FWC for alert COM SATCOM FAULT				
	Bits 11, 17 & 18 are used by ATSU				
Category	<interoperability></interoperability>				
Validation Method	<expert (judgement="" analysis)="" group=""></expert>				
Verification Method	<test></test>				
[REQ Trace]					
Relationship		Linked Element Type	Identifier	Compliance	
<satisfies></satisfies>		<sdd requirement=""></sdd>		<full></full>	
<allocated to=""></allocated>	<pre>cALLOCATED TO> </pre> <pre>cFunctional block> Communication - A/G datalink N/A</pre>				

[REQ]				
Identifier	ATN AGW-SID-0024			
Requirement	The A	TSU shall transmit AR	INC 429 Label 270 as follows:	
	•	bit 16 ATSU1 failed	set to 1 when FAILED	
	•	bit 20 ATSU Active/S	Standby set to 1 when ACTIVE	
Title				
Status	<valid< td=""><td>ated></td><td></td><td></td></valid<>	ated>		
Rationale	Use of other bits by SDU in ARINC 429 Label 270 transmitted by ATSU has to			
	be agreed through this IRS			
Category	<interoperability></interoperability>			
Validation Method	<expert (judgement="" analysis)="" group=""></expert>			
Verification Method	<test></test>			
[REQ Trace]				
Relationship		Linked Element Type	Identifier	Compliance
<satisfies></satisfies>		<sdd requirement=""></sdd>	IRISP-SDU-0030	<full></full>
<allocated_to></allocated_to>		<functional block=""></functional>	Communication - A/G datalink	N/A

[REQ]					
Identifier	ATN_A	ATN_AGW-SID-0025			
Requirement		The ATSU shall transmit data packets (downlink) to the SDU only when datalink is reported as available by the SDU (ARINC 429 Label 270).			
Title					
Status	<valid< td=""><td colspan="4"><validated></validated></td></valid<>	<validated></validated>			
Rationale	Blocks sent to the SDU when the datalink is not available will cause the SDU to transmit a BUSY response.				
Category	<interoperability></interoperability>				
Validation Method	<expe< td=""><td colspan="4"><expert (judgement="" analysis)="" group=""></expert></td></expe<>	<expert (judgement="" analysis)="" group=""></expert>			
Verification Method	<test></test>				
[REQ Trace]					
Relationship	nship Linked Element Type Identifier Comp				
<satisfies></satisfies>					
<allocated to=""></allocated>	<pre><allocated to=""> </allocated></pre> <pre></pre> <				

founding members



Avenue de Cortenbergh 100 | B -1000 Bruxelles

www.sesarju.eu

.....

[REQ]						
Identifier	ATN_AGW-SID-0026					
Requirement	The SDU shall deliver data packets (uplink) to the ATSU only when ATSU is reported as active (ARINC 429 Label 270).					
Title						
Status	<valid< td=""><td colspan="5"><validated></validated></td></valid<>	<validated></validated>				
Rationale	Blocks	Blocks sent to the ATSU when not ready will cause the ATSU to either reject				
	them or not answer.					
Category	<intero< td=""><td colspan="4"><interoperability></interoperability></td></intero<>	<interoperability></interoperability>				
Validation Method	<expe< td=""><td colspan="4"><expert (judgement="" analysis)="" group=""></expert></td></expe<>	<expert (judgement="" analysis)="" group=""></expert>				
Verification Method	<test></test>					
[REQ Trace]						
Relationship		Linked Element Type	Identifier	Compliance		
<satisfies></satisfies>						
<pre><allocated_to> <functional block=""> Communication - A/G datalink N/A</functional></allocated_to></pre>				N/A		

The following table provides the relationship between label 270 and label 271 transmitted by the SDU:

Label 270 Data link via ATSU (bit 11)	Label 270 SDU is not logged-on (bit 17)	Label 270 SATCOM Cockpit Fault (bit 20)	Label 271 ACARS over Classic aero (bit 26)	Label 271 ACARS over SBB (AGGW) (bit 27)	Label 271 ATN over SBB (bit 28)	
1 (NOT AVAILABLE)	1 (NOT LOGGED- ON)	1 (SATCOM is INOP)	0	0	0	SATCOM is failed
1 (NOT AVAILABLE)	1 (NOT LOGGED- ON)	0 (SATCOM is operational)	0	0	0	SATCOM not logged-on
1 <mark>(</mark> NOT AVAILABLE)	0 (LOGGED- ON)	0 (SATCOM is operational)	0	0	0	SATCOM logged-on but no service available
0 (AVAILABLE)	0 (LOGGED- ON)	0 (SATCOM is operational)	х	х	х	SATCOM logged-on with at least one service available, label 271 provides connectivity status

Table 4: Relationship between label 270 and label 271 transmitted by the SDU

founding members



Avenue de Cortenbergh 100 | B -1000 Bruxelles

www.sesarju.eu

4 Assumptions

The following assumptions have been made for this IRS:

- The Iris Precursor system should support concurrently ATN/OSI and ACARS protocols, typically the FANS-B CPDLC, ADS-C and legacy ACARS AOC.
- The air-ground security aspects have not been considered, however it's assumed that they will be managed by the SDU without impact on the ATSU SDU interface.
 Note: the Iris Precursor system is assumed to be connected only with ACD ("Aircraft Control Domain") systems, e.g ATSU, FWC, ..., and as such those interfaces are considered as "trusted". No interface with AISD ("Airline Information Services Domain") or passengers domain is foreseen for the purpose of this project.
- The air-ground multilink aspects have been considered, it's assumed that they will be managed by the ATSU based on the information provided by the SDU and defined in this SID.

4.1 Ongoing actions

 During the SID comments review held end of June an action has been raised to assess the suitability of the baseline protocol architecture to manage CoS/QoS (Class/Quality of Service) required for P15.2.5. The result of this action will be included in next release of this document.

founding members



Avenue de Cortenbergh 100 | B -1000 Bruxelles www.sesarju.eu

43 of 45

5 References

5.1 International Standards

[RD 1]. EUROCAE ED-228 / RTCA DO-350, "Safety and Performance Standard for Baseline 2 ATS Data Communications (Baseline 2 SPR Standard)", March 2014

[RD 2]. ICAO Doc. 9880, 1st Edition, "Manual On Detailed Technical Specifications For The Aeronautical Telecommunication Network (ATN) Using ISO/OSI Standards And Protocols".

[RD 3]. ARINC 429 Mark 33 Digital Information Transfer System (DITS)

[RD 4]. ARINC 758 Communications Management Unit (CMU)

[RD 5]. ARINC 781 Mark 3 Aviation Satellite Communication System

[RD 6]. ARINC 741p2-11 Aircraft Satellite Communication System

[RD 7]. ISO 8473 Information processing systems -- Data communications -- Protocol for providing the connectionless-mode network service

[RD 8]. DO3xx Minimum Aviation System Performance Standard for Data and Voice Communications via Inmarsat Swift Broadband (SBB) Supporting Required Communications Performance (RCP) – draft 1 30 Sept 2010

[RD 9] EUROCAE ED-229 / RTCA DO-351, "Interoperability Requirements Standard for Baseline 2 ATS Data Communications (Baseline 2 Interop Standard)", March 2014

5.2 Iris Precursor Project Documents

[SRD Iris Precursor system] THAUMAS - D1.1-1 – Precursor System Requirement Document (SRD), Ref : THA.RP.AST.0031, Edition : Iss 2.4

[SDD Iris Precursor system] INMARSAT - Iris Precursor - System Design Document (SDD), Doc Ref: IrisPre-C-OS-Inm-SDD-0001, Issue draft 5

5.3 SESAR Documentation

- [1] Template Toolbox 03.00.00 https://extranet.sesarju.eu/Programme%20Library/SESAR%20Template%20Toolbox.dot
- [2] Requirements and V&V Guidelines 03.00.00 <u>https://extranet.sesarju.eu/Programme%20Library/Requirements%20and%20VV%20Guidelin</u> <u>es.doc</u>
- [3] Templates and Toolbox User Manual 03.00.00 <u>https://extranet.sesarju.eu/Programme%20Library/Templates%20and%20Toolbox%20User%</u> <u>20Manual.doc</u>
- [4] EUROCONTROL ATM Lexicon https://extranet.eurocontrol.int/http://atmlexicon.eurocontrol.int/en/index.php/SESAR

founding members



Avenue de Cortenbergh 100 | B -1000 Bruxelles www.sesarju.eu

44 of 45

-END OF DOCUMENT-

founding members



Avenue de Cortenbergh 100 | B -1000 Bruxelles www.sesarju.eu

45 of 45